

UNIVER Fire doors



www.ninz.it



UNIVER Fire doors



WHAT MAKES THEM SPECIAL?

"Quality first"

- Fully galvanized door, including the "hidden" parts
- Made of "Sendzimir" processed hot-galvanized sheet metal
 Corrosion protection also provided along cut edges of the metal sheets
- Painted with epoxy-polyester thermoset powders in a 180 degrees (Celsius) oven
- Substantial paint layer (70 microns plus)
- Optimal corrosion resistance demonstrated by 500 hour salt-fog test
- Unaffected by severe climate changes, demonstrated by 2000 hours with +60° to -10° cycles at 75% humidity
- Finishing with high-quality aesthetics
- Orange skin anti-scratch structured paint
- Customizable with wide selection of RAL colors

"Practicality of use"

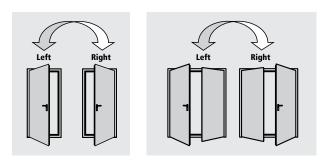
- Door reversibility*
- Indication of door opening direction not necessary
- Reduction of stock for retailers
- Simplifies choices for end-customers
- Multiple installation methods for each door
- Type approvals for anchors for mortar fixing or expansion screws

"Conformity to standards"

- In-house Ninz R&D with specialized testing equipment
- Fire testing in accordance with UNI 9723 and EN 1634-1
- Mechanical testing for the CE marking of accessories
- CE-marked door accessories studied and sized to meet standard European requirements
- Careful selection of materials and manufacturing methods
 Strict product testing for conformity to declared technical standards
- Absolute functional certainty over time
- Doors "type approved" in compliance with M.D. 21 June 2004
- Products delivered with the documentation required by current regulations

"Manufacturing technology"

- Manufacturing in modern and functional facilities which employ the latest technologies to maintain high quality levels and product uniformity
- The entire production process from raw materials to painted and packaged products - takes place inside Ninz's own facilities, ensuring a 360 degree door control



One-leaved doors available in the following classes:

♦ EW 60 ♦ EI,30 ♦ EI,60 - Sm - C5 ♦ EI,90 ♦ RE 90 ♦ REI 60 - 120



Two-leaved doors available in the following classes:

A EI,60 - Sm - C5 A EI,90 A RE 90 A REI 60 A REI 120



*except in combination with certain optional accessories

STANDARD ELEMENTS

which comprise Univer fire doors:

Door leaf

- Made of "Sendzimir" processed hot-galvanized sheet metal, press folded and electro welded
- Perimetral rebate on 4 sides
- Internally reinforced with hot-galvanized steel profiles
- Heat-insulated with treated mineral wool
- Internal stiffeners for overhead door closer and panic bar
- 50 or 60 mm thickness, depending on fire rating

Doorframe

- Made of "Sendzimir" processed hot-galvanized sheet metal
- Grooves for thermo expansive sealing and rebate sealing
- Suitable for anchors for mortar fixing or expansion screws
- Detachable rebate for application on finished flooring
 Removable threshold for thresholdless installation (ex-
- Removable threshold for thresholdless installation (except for doors with environmental characteristics)
 Children leads in black environmental characteristics
- Strike plates in black plastic for lock bolt and safety bolts
- Assembled doorframes for one-leaved doors
- Assembly required for two-leaved doorframes

Thermo expansive sealing

- Mounted on vertical doorframe profiles and central vertical profiles on two-leaved doors
- For on-site mounting on the doorframe's upper cross-beam
- Mounted above and below the El₂90 and REI 120 leaves









Hinges

- Nr. 2 three-wing hinges for each leaf
- of which one ball-bearing hinge with screws for vertical adjustment of the leaf, C € marked as per EN 1935, classified for up to 160 kg load, 200.000 cycles durability, suitable for fire door use
- and one hinge with self-closing spring

Safety bolts

- Nr. 2 safety bolts on hinge side leaf edge

Locking mechanism

- Reversible locking mechanism with bolt and central lock
- C€ marked in conformity with EN 12209 standard
- Insert with patent key, Euro profile cylinder ready

Handle

- Fire rated handle in black plastic with steel core
- Steel installation plate with cylinder hole
- Cover plate in black plastic
- Fastener screws and patent key insert



INCLUDED ACCESSORIES

which are part of the Univer fire doors:

Closing regulator

- Two-leaved doors include an RC/STD closing regulator to
- ensure the correct closing sequence of the leaves
- $\mathsf{C}\mathsf{E}$ marking in conformity with EN 1158 standard

Locking mechanism for inactive leaf

- "Flush-bolt" automatic locking of the inactive leaf
- Lever control for unlocking

Upper coupling system for the inactive leaf

- Inactive leaf lock activated device which inserts rod into the upper strike box
- Upper strike box in black plastic with steel roller

Lower coupling system for the inactive leaf

- Vertical rod with steel point which inserts into lower strike box
- Floor catch (floor-mounted floor catch) made of self-extinguishing black plastic, for doors without threshold
- Floor catch in black plastic with a steel roller, for doors with threshold

Identification plate

Standard paint - group 01:

leaf color NCS 4020-B50G

 Metal tag with door identification data, in accordance with current regulations

frame color NCS 5020-B50G









Finishing

- Standard painted with epoxy-polyester thermoset powders in a 180 degrees oven, orange skin, anti-scratch finishing
- Standard pastel turquoise color, lighter tone for the leaf (NCS4020-B50G), darker tone for the frame (NCS5020-B50G)

Standard packaging

- Single door wrapped into stretchable polyethylene (PE) film
- Assembled doorframes for one-leaved doors
- Assembly required for doorframes for two-leaved doors
- Palletized on wooden pallets

	kg/m ² of wall opening	
1 leaf	2 leaves	
23	-	
34	-	
36	35	
34	33	
43	41	
	23 34 36	

NOTE

If the door ever needs to be repainted, follow the precise instructions on the "Painting" section.



OPTIONAL ACCESSORIES

A wide variety of accessories and surface finishes are available on request for maximum value enhancement of Univer doors to your own specific needs.

The proper accessories can help resolve:

Safety-related needs

- Doors for panic exits (see panic bars)
- Doors for emergency exits (see emergency exit handles)
- Open doors which must be closed in case of fire (see leaf holding systems)

Installation and utilization needs

- Frame extensions
- Drip steel-profile
- Special fastener screws
- Kick and protection plates in stainless steel
- Windows
- Roofing

Access-related control issues

- Electrically-activated lock mechanisms
- Electric handle mechanisms
- Magnetic blocking mechanisms

Performance enhancing

- Sealing
- Cylinders
- Door closers
- Special closing regulators
- Special handles





NOTE

Details on the optional accessories may be found in the following chapters of this brochure:

- Painting and NDD decorations
- Accessories for metal doors
- Emergency handles and panic bars

Right-opening doors are the default selection if opening direction is not specified.









Customized finishing

- Select finishing from a wide variety of RAL colours
- NDD Ninz Digital Decor, graphic images applied with special ink jets and protected by a transparent topcoat. Infinite varieties of customizable decorations in harmony with specific door settings
- Stainless steel handles
- Colored handles

Packaging for maximum protection

Sturdy wooden crates protect all doors and related accessories

- For NDD decorated doors

- On construction sites
- During shipping abroad
- For special transport

The following optional accessories make Univer doors irreversible, requiring the indication of the door opening direction when the order is placed:

- SLASH panic bar
- Panic bar for inactive leaves
- Windows
- MAC lock
- ELM/cisa and ELM/mt electric handle
- Special locks (016 tir- Stel 15)

Specific optional accessories

UNIVER Fire doors

WINDOW WITH FIRE RATED GLASS

Upon request all one- and two-leaved fire doors, excluding those EW 60 and El_230 rated, may be equipped with round or rectangular windows with fire rated stratified glass and respective window frames fixed with screws. The window frame carters are included for round window and available as an optional accessory for the rectangular one. Windows not possible for one-leaved REI doors with FM L (wall opening) above 1167mm.

Limits prescribed by standard

According to standards UNI 9723 and EN 1634-1, windows may be smaller but not larger than the test sample size, and the reverse holds true for the border strip around the window which may be wider but not thinner. The following limits correspond with these restrictions.

Borders, window position

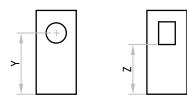
"Border measurement" refers to the distance from the edge of the window to the wall opening of the door.

Elevation for round windows

window size	FM H	position
Ø 300	minimum 2050	Y=1600
Ø 300	less than 2050	Y=FM H - 450
Ø 400	minimum 2150	Y=1600
Ø 400	from 2050 to 2149	Y=1550
Ø 400	less than 2050	Y=FM H - 500

Elevation for rectangular windows

window dimensions L x H	FM H	position
250/300 x 400	minimum 2150	Z=1450
250/300 x 400	from 2050 to 2149	Z=1350
250/300 x 400	less than 2050	Z=FM H -700



NOTE

The positions indicated above are those standard. Different positions may be considered as long as they respect the minimum "a" and "b" border strips. The window itself may not be supplied separately except for replacements. It is always advisable for doors with windows to be equipped with door closers for controlled closing.

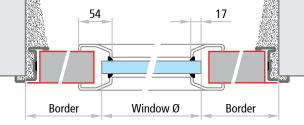




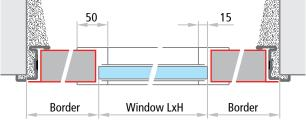
NOTE

For the rectangular windows the frame carters are an optional accessory

Round window cross section



Rectangular window cross section



ATTENTION

In case of external installation use windows designed for this purpose.

For special instructions and recommendations for glazed fire-rated products, see the "Notices" section on the last page of the present brochure.

Specific optional accessories

UNIVER Fire doors

Window dimensi	min. border min. border El ₂ RE, REI			dimensions FM L min.		
		а	b	а	b	
0_	Ø 300 Ø 400	220	300	220	300	740 840
0_	Ø 300 Ø 400	220	300	220	300	L1 740 + L2 min. L1 840 + L2 min.
00	Ø 300 Ø 400	220	300	220	300	L1 740 + L2 740 L1 840 + L2 840

Windov dimens			oorder I2	min. k RE,	oorder REI	dimensions FM L min.	
		а	b	а	b		
	250 x 400 300 x 400	250	300	300	300	El ₂ =750 RE, REI=850 El ₂ =800 RE, REI=900	
	250 x 400 300 x 400	300	300	300	300	L1 850 + L2 min. L1 900 + L2 min.	
	250 x 400 300 x 400	300	300	300	300	L1 850 + L2 850 L1 900 + L2 900	

NOTE

. . ..

Round and rectangular windows not possible for oneleaved REI doors with FM L (wall opening) above 1167mm.

FRAME EXTENSIONS FOR UNIVER DOORS

IM 11 - IM 12

Frame extensions to be mounted in addition to the Univer frame acting as a wall cladding. Made of "Sendzimir" processed hot-galvanized sheet metal and painted the same color as the doorframe with epoxy-polyester powders. Profile on three sides, upper corners with 45 degree joint, fixing with screws and plugs (screws and plugs not included).

IM 11: for 50mm door thickness, for installation on 70mm (min.) wall thickness

IM 12: for 60mm door thickness, for installation on 80mm (min.) wall thickness

IM 13 - IM 14

Telescopic frame extensions to be screwed to the Univer doorframe acting as a wall cladding. Consists of two overlapping profiles with a 25mm adjustable range. Made of "Sendzimir" processed hot-galvanized sheet metal painted the same color as the doorframe with epoxy-polyester powders. Profile on three sides, upper corners with 90 degree joint.

Complete with fastener screws. To mount the frame extension, fixing holes need to be drilled into doorframe on site. Combine with sealing to conceal the screw heads.

IM 13: for 50mm door thickness, for installation on 125mm (min.) wall thickness

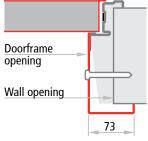
IM 14: for 60mm door thickness, for installation on 135mm (min.) wall thickness


REBATE SEALING

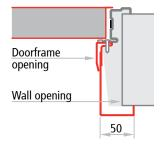
FF/CR sealing (for EW and EI, doors) and FF sealing (for RE and REI doors) in black extruded profile to cut and to be pressed into the dedicated groove in the perimetral frame.


FF sealing in black extruded profile self-adhesive to cut for application to the central joint of two-leaved doors.













Environmental characteristics

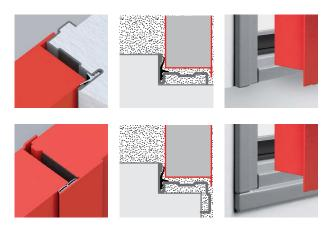
UNIVER Fire doors



ENVIRONMENTAL CHARACTERISTICS OF FIRE DOORS

The norms EN 14351-1 (external doors) and EN 14351-2 (internal doors) are not applicable for fire rated doors, nevertheless they may be taken as a reference to determine the environmental characteristics of the latter. CE marking is not mandatory, tests for their classification are purely provided on a voluntarily basis.

The Univer pricelist lists Kits which add this environmental characteristic to the door.



ATTENTION

For the dimensional limits according to the certificates and homologations of the fire rated doors and regarding the minimum borders please refer to the specific pages of this brochure.

The values for the thermal transmittance W/m²K shown in the table on the next page are given by the calculation according to the norm EN ISO 10077-1 done on samples of the dimensions 1,23x2,18 for areas \leq 3,6m² and on samples of the dimensions 2,00x2,18 for areas > 3,6m².

All performance values indicated in the table are valid only in presence of the following accessories or enhancements:

- installation of the lower threshold
- in case the door is installed onto an emergency exit route it is necessary to raise the finished floor on the push side of the door in such a way as to compensate entirely the difference of the floor level and the lower threshold
- isolation of the door frame with the filling of cement
- installation of rubber seals FF along the entire perimeter of the door frame including the central rebate for double leaved doors.

Environmental characteristics UNIVER Fire doors



Performanc	E requirements and c FM L x H dimensions	classification	air permeability according to EN 1026:2001	thermal transmittance according to EN 10077-1:2007	water-tightness according to EN 1027:2001	resistance to windload according to EN 12211:2001
without window	\leq 3,6 m ²	EW 60, El ₂ 30, RE 90, REI 60	class 2	1,58 W/m²K	class 2A	
_	\leq 3,6 m ²	EI ₂ 60, EI ₂ 90, REI 120	class 2	1,49 W/m²K	class 2A	
	540 - 900 x 1780 - 2150	ALL				class C2
with window 300x400	\leq 3,6 m ²	El ₂ 60	class 2	2,01 W/m²K	class 2A	
	\leq 3,6 m ²	El ₂ 90, REI 120	class 2	1,94 W/m²K	class 2A	
	\leq 3,6 m ²	RE 90, REI 60	class 2	2,09 W/m²K	class 2A	
	900 x 1780 - 2150	ALL				class C2
without windows	\leq 3,6 m ²	El ₂ 60	class 3	1,88 W/m²K	class 3A, 9B	
_	> 3,6 m ²	El ₂ 60	class 3	1,52 W/m²K	class 3A, 9B	
	≤ 3,6 m²	El ₂ 90, REI 120	class 3	1,88 W/m²K	class 3A, 9B	
	> 3,6 m ²	EI ₂ 90, REI 120	class 3	1,51 W/m²K	class 3A, 9B	
	\leq 3,6 m ²	RE 90, REI 60	class 3	1,99 W/m²K	class 3A, 9B	
	> 3,6 m ²	RE 90, REI 60	class 3	1,62 W/m²K	class 3A, 9B	
	940 - 2000 x 1780 - 2150	ALL				class C2
with windows 300x400	\leq 3,6 m ²	El ₂ 60	class 3	2,91 W/m²K	class 3A, 9B	
	> 3,6 m ²	El ₂ 60	class 3	2,15 W/m²K	class 3A, 9B	
	\leq 3,6 m ²	El ₂ 90, REI 120	class 3	2,78 W/m²K	class 3A, 9B	
	> 3,6 m ²	El ₂ 90, REI 120	class 3	2,06 W/m²K	class 3A, 9B	
	\leq 3,6 m ²	RE 90, REI 60	class 3	2,92 W/m²K	class 3A, 9B	
	> 3,6 m ²	RE 90, REI 60	class 3	2,19 W/m²K	class 3A, 9B	
	1300 * - 2000 x 1780 - 2150	ALL				class C2

* = only for single leaf with window

Performances UNIVER Fire doors



Sm, C5 ENHANCED PERFORMANCES

Mandatory accessories

features	type	mandatory optional accessories	reference in brochure
		<i>,</i> ,	UNIVER fire door
	1 leaf	- Nr. 1 automatic door sweep	ACCESSORIES
Smoke control Door	2 leaves	- rubber seal FF/CR	UNIVER fire door
		- Nr. 2 automatic door sweep	ACCESSORIES
Dunch : litera 200,000, audea	1 leaf	- Nr. 1 door closer	ACCESSORIES
Durability: 200,000 cycles	2 leaves	- Nr. 2 door closers	ACCESSORIES
	features Smoke control Door Durability: 200,000 cycles	Smoke control Door 2 leaves Durability: 200.000 cycles	Smoke control Door 1 leaf - rubber seal FF/CR 2 leaves - rubber seal FF/CR Nr. 1 automatic door sweep 2 leaves - rubber seal FF/CR Nr. 2 automatic door sweep 1 leaf - Nr. 1 door closer



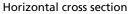
MECHANICAL STRENGHT PERFORMANCES

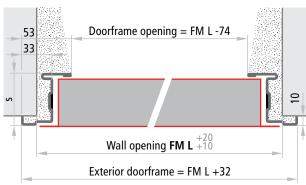
Performance requirements and classifications

class	tested FM L X H dimensions	type	description of the performance	reached class	standard reference
51.60		2 leaves	resistance to vertical load	4	EN 1192:2002
	2000 (1000 + 1000) x 2125		resistance to static torsion	4	EN 1192:2002
El ₂ 60			resistance to soft and heavy body impact	4	EN 1192:2002
			resistance to hard body impact	3	EN 1192:2002

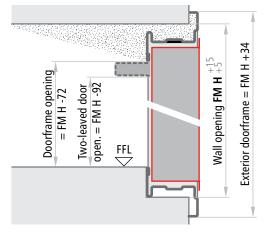


One-leaved doors

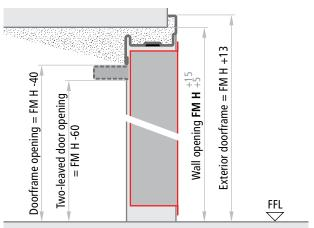




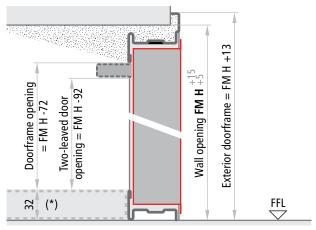
Doors with internal and external lower thresholds Vertical cross section



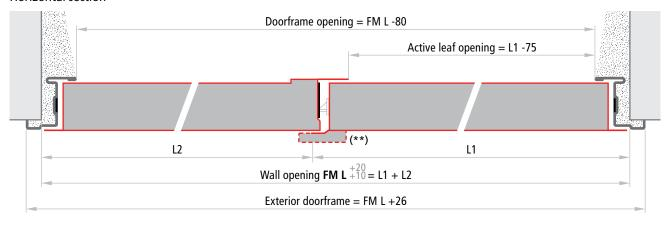
Doors without lower threshold Vertical cross section



Doors with internal lower threshold Vertical cross section



Two-leaved doors Horizontal section



Icknesses doorframe class leaves doorframe EW 60, El,30, RE 90, REI 60 50 mm s = 55 mm EI,60, El,90, REI 120 60 mm s = 65 mm

NOTE

The tolerances FM L $^{+20}_{+10}$, FM H $^{+15}_{+5}$ of the indicated measurements make it easier to fill the gap between the wall and the doorframe with cement mortar. (*) Shimming to be done, mandatory in case of installation onto emergency exit routes. (**) Only for El₂90 fire rated doors

Ŧ

Installation methods

UNIVER Fire doors



the walls (section 80 x 200 mm). The anchors should be bent and blocked inside the wall. For fire sealing purposes and a perfect mechanical fit, the space between the doorframe and the masonry shall always be filled with concrete mortar.

CHEEC

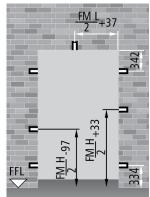
INSTALLATION FOR EXPANSION SCREWS FIXING

For the installation with expansion screws, the anchors serve as spacers and should not be bent. Using Würth type art. 0910436112 plugs or similar (supplied at the customer's expense), installation requires holes to be drilled through the thermo expansive sealing. The doorframe has pre-drilled holes. For fire sealing purposes and a perfect mechanical fit, the space between the doorframe and the masonry shall always be filled with concrete mortar.

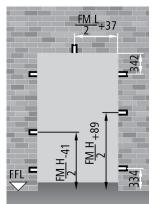
ANCHOR POSITIONING

One-leaved doors

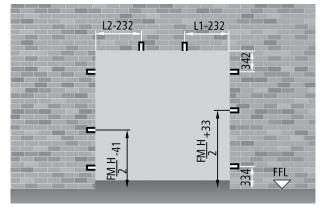
Right opening



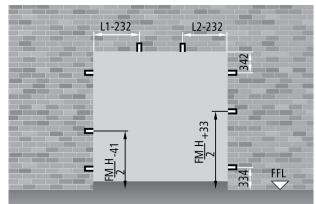
Left opening



Two-leaved doors Right opening







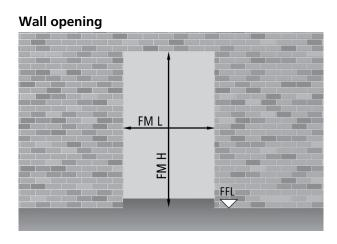
NOTE

Proper installation requires 80 x 200 mm holes to be dug into the masonry.

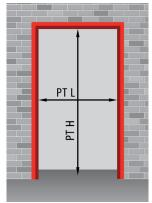


NÍNZ^R

ORDER MEASUREMENTS



Doorframe opening



One-leaved doors PT L = FM L - 74 PT H = FM H - 40

Two-leaved doors PT L = FM L - 80 PT H = FM H - 40

EW, EI one-leaved doors FM L x FM H			PT L x PT H		fire-rating
standard dimensions	T.		doorframe oper	ing	class
		2050 / 2100 / 2150	726	x 2010 / 2060 / 2110	EW 60, El ₂ 30, El ₂ 60, El ₂ 90
800	Х	2200*	726	x 2160	EW 60, El ₂ 30, El ₂ 60
000		2050 / 2100 / 2150	826	x 2010 / 2060 / 2110	EW 60, El ₂ 30, El ₂ 60, El ₂ 90
900	Х	2200*	826	x 2160	EW 60, El ₂ 30, El ₂ 60
1000		2050 / 2100 / 2150	926	x 2010 / 2060 / 2110	EW 60, El ₂ 30, El ₂ 60, El ₂ 90
1000	Х	2200*	926	x 2160	EW 60, El ₂ 30, El ₂ 60
1100	х	2050 / 2100* / 2150 / 2200*	1026	x 2010 / 2060 / 2110 / 2160	EW 60, El ₂ 30, El ₂ 60
semi standard dimensio	ons				
from 540 to 1150	x	2050 / 2150	from 466 to 10	76 x 2010/2110	EW 60, El ₂ 30, El ₂ 60
from 540 to 995	Х	2050 / 2150	from 466 to 92	21 x 2010/2110	El ₂ 90
non-standard dimensio	ns				
from 540 to 1150	х	from 1780 to 2150	from 466 to 10	76 x from 1740 to 2110	EW 60, El ₂ 30, El ₂ 60
from 540 to 1000	х	from 1780 to 2150	from 466 to 92	26 x from 1740 to 2110	El ₂ 90

RE and REI one-	leaved do	oors FM L x FM H	PT L x P1	Γ H	fire-rating
standard dimensions			doorframe o	pening	class
800	Х	2050 / 2100 / 2150	726	x 2010 / 2060 / 2110	RE 90, REI 60, REI 120
900	х	2050 / 2100 / 2150 / 2200*	826	x 2010 / 2060 / 2110 / 216	50 RE 90, REI 60, REI 120
1000	х	2050 / 2100 / 2150 / 2200*	926	x 2010 / 2060 / 2110 / 216	50 RE 90, REI 60, REI 120
1100	Х	2050 / 2100 / 2150 / 2200*	1026	x 2010 / 2060 / 2110 / 216	50 RE 90, REI 60, REI 120
1200	х	2050 / 2100 / 2150 / 2200*	1126	x 2010 / 2060 / 2110 / 216	50 REI 60, REI 120
1300	Х	2050 / 2100* / 2150 / 2200*	1226	x 2010 / 2060 / 2110 / 216	50 REI 60, REI 120
1350	Х	2050 / 2100* / 2150 / 2200*	1276	x 2010 / 2060 / 2110 / 216	50 REI 60, REI 120
semi standard dimensio	ons				
from 540 to 1345	х	2050 / 2150	from 466 to	1271 x 2010/2110	REI 60, REI 120
from 540 to 1167	Х	2050 / 2150	from 466 to	1093 x 2010/2110	RE 90
non-standard dimension	ns				
from 540 to 1330	Х	from 1780 to 2150	from 466 to	1256 x from 1740 to 2110	REI 60, REI 120
from 1331 to 1350	х	from 1938 to 2150	from 1257 to	1276 x from 1898 to 2110	REI 60, REI 120
from 540 to 1167	х	from 1780 to 2150	from 466 to	1093 x from 1740 to 2110	RE 90

* limited dimensions available - see the price list

Order measurements

UNIVER Fire doors



EI two-leaved doo	I two-leaved doors FM L x FM H		PT L x PT H	H net passage	fire-rating
standard dimensions			doorframe opening	for RC/STD encumbrance	class
1200 (600 + 600)	х	2050 / 2100* / 2150	1120 x 2010 / 2060 / 2110	1990 / 2040 / 2090	El₂60
1200 (700 + 500)	х	2050 / 2100* / 2150	1120 x 2010 / 2060 / 2110	1990 / 2040 / 2090	El ₂ 60
1300 (650 + 650)	Х	2050 / 2100* / 2150	1220 x 2010 / 2060 / 2110	1990 / 2040 / 2090	El₂60
1300 (800 + 500)	Х	2050 / 2100* / 2150	1220 x 2010 / 2060 / 2110	1990 / 2040 / 2090	El₂60
1400 (700 + 700)	х	2050 / 2100* / 2150	1320 x 2010 / 2060 / 2110	1990 / 2040 / 2090	El ₂ 60
1400 (900 + 500)	Х	2050 / 2100* / 2150	1320 x 2010 / 2060 / 2110	1990 / 2040 / 2090	El₂60
1500 (750 + 750)	х	2050 / 2100* / 2150	1420 x 2010 / 2060 / 2110	1990 / 2040 / 2090	El₂60
1600 (800 + 800)	Х	2050 / 2100* / 2150	1520 x 2010 / 2060 / 2110	1990 / 2040 / 2090	El ₂ 60, El ₂ 90
1700 (900 + 800)	х	2050 / 2100* / 2150	1620 x 2010 / 2060 / 2110	1990 / 2040 / 2090	El ₂ 60, El ₂ 90
1800 (900 + 900)	х	2050 / 2100* / 2150	1720 x 2010 / 2060 / 2110	1990 / 2040 / 2090	El ₂ 60, El ₂ 90
1900 (1000 + 900)	Х	2050 / 2100* / 2150	1820 x 2010 / 2060 / 2110	1990 / 2040 / 2090	El ₂ 60, El ₂ 90
2000 (1000 + 1000)	Х	2050 / 2100* / 2150	1920 x 2010 / 2060 / 2110	1990 / 2040 / 2090	El ₂ 60, El ₂ 90
semi standard dimensions	5				
from 1000 (500+ 500)	х	2050 / 2150	from 920 x 2010 / 2110	1990 / 2090	El,60, El,90
to 2000 (1000+1000)	^	203072130	to 1920	19907 2090	L1200, L1290
non-standard dimensions					
from 1000 (500+ 500) to 2000 (1000+1000)	х	from 1780 to 2150	from 920 from 1740 to 1920 ^x to 2110	from 1720 to 2090	El ₂ 60, El ₂ 90

RE a	nd REI two-le	eaved d	oors FM L x FM H	PT L x PT H	H net passage	fire-rating
standa	ard dimensions			doorframe opening	for RC/STD encumbrance	class
1150	(750 + 400)	х	2050 / 2100* / 2150	1070 x 2010 / 2060 / 2110	1990 / 2040 / 2090	RE 90, REI 60, REI 120
1200	(800 + 400)	х	2050 / 2100* / 2150	1120 x 2010 / 2060 / 2110	1990 / 2040 / 2090	RE 90, REI 60, REI 120
1250	(800 + 450)	х	2050 / 2100* / 2150	1170 x 2010 / 2060 / 2110	1990 / 2040 / 2090	RE 90, REI 60, REI 120
1300	(900 + 400)	х	2050 / 2100* / 2150	1220 x 2010 / 2060 / 2110	1990 / 2040 / 2090	RE 90, REI 60, REI 120
1350	(900 + 450)	х	2050 / 2100* / 2150	1270 x 2010 / 2060 / 2110	1990 / 2040 / 2090	RE 90, REI 60, REI 120
1400	(1000 + 400)	х	2050 / 2100* / 2150	1320 x 2010 / 2060 / 2110	1990 / 2040 / 2090	RE 90, REI 60, REI 120
1450	(1000 + 450)	х	2050 / 2100* / 2150	1370 x 2010 / 2060 / 2110	1990 / 2040 / 2090	RE 90, REI 60, REI 120
1600	(800 + 800)	х	2050 / 2100 / 2150	1520 x 2010 / 2060 / 2110	1990 / 2040 / 2090	RE 90, REI 60, REI 120
1700	(900 + 800)	х	2050 / 2100 / 2150	1620 x 2010 / 2060 / 2110	1990 / 2040 / 2090	RE 90, REI 60, REI 120
1800	(900 + 900)	х	2050 / 2100 / 2150 / 2200*	1720 x 2010 / 2060 / 2110 / 2160	1990 / 2040 / 2090 / 2140	RE 90, REI 60, REI 120
1900	(1000 + 900)	х	2050 / 2100 / 2150 / 2200*	1820 x 2010 / 2060 / 2110 / 2160	1990 / 2040 / 2090 / 2140	RE 90, REI 60, REI 120
2000	(1000 + 1000)	х	2050 / 2100 / 2150 / 2200*	1920 x 2010 / 2060 / 2110 / 2160	1990 / 2040 / 2090 / 2140	RE 90, REI 60, REI 120
semi s	tandard dimensions	5				
	940 (540+400) 2000 (1000+1000)	х	2050 / 2150	from 860 to 1920 × 2010 / 2110	1990 / 2090	RE 90, REI 60, REI 120
non-st	andard dimensions					
	940 (540+400) 2000 (1000+1000)	х	from 1780 to 2150	from 860 from 1740 to 1920 ^x to 2110	from 1720 to 2090	RE 90, REI 60, REI 120

* limited dimensions available - see the price list

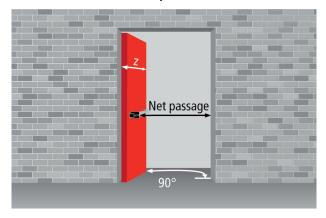
NOTE

Unless specified otherwise by the customer, two-leaved standard, semi-standard and customized doors are supplied with a right-pull opening direction.

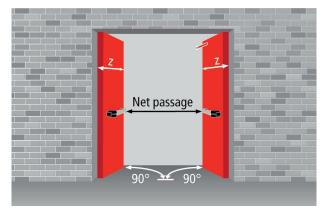


OPENING MEASUREMENTS AND OVERALL DIMENSIONS WITH 90 DEGREE OPENING

One-leaved doors with panic bar



Two-leaved doors with panic bars

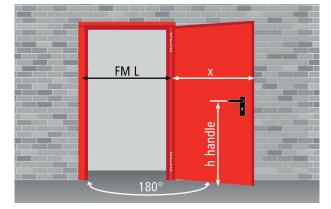


Net passage calculation		EW 60 - EI ₂ 30 - RE 90 - REI 60	RE 90, REI 60	El ₂ 60 - El ₂ 90 - REI 120	El ₂ 60 - El ₂ 90 - REI 120	
panic bar type	protrusion	one-leaved doors	two-leaved doors	one-leaved doors	two-leaved doors	
EXUS	125	FML - 226	FML - 384	FML - 236	FML - 404	
TWIST	100	FML - 201	FML - 334	FML - 211	FML - 354	
SLASH	75	FML - 176	FML - 284	FML - 186	FML - 304	
FAST TOUCH	75	FML - 176	FML - 284	FML - 186	FML - 304	
without panic bar	-	FML - 101	FML - 134	FML - 111	FML - 154	
z = leaf protrusion relative to the wall		FML + 29	L1 + 35	FML + 29	L1 + 35	
		1 WL + 29	L2 + 64	T IVIL + 29	L2 + 64	

OVERALL DIMENSIONS WITH 180 DEGREE OPENING - HANDLE HEIGHT

One-leaved doors

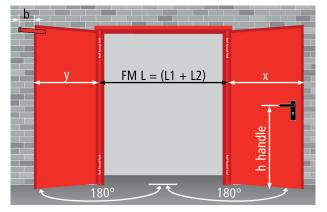
x = FML + 5 h handle = FMH/2 + 50



Two-leaved doors

x = L1 + 5 y = L2 + 35h handle = FMH/2 + 50

h handle = FMH/2 + 50 b = 130 (only in the presence of panic bars or M14 handles)



For NINZ doors



Painting

This standard door is painted with thermoset powders, anti-scratch orange skin and semi-glossy finish (except for certain colors). The paint is particularly resistant and offers a pleasant finish for interior applications. Choose from a wide range of RAL colors.



COLORS FOR INTERIOR USE WITHOUT PRICE SUPPLEMENT

Paint for interior use (group 01) with epoxy-polyester powders.

Standard colors (without any specification):

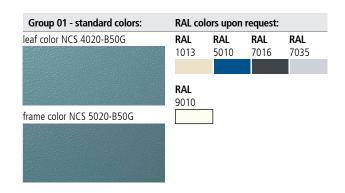
turquoise pastel - lighter tone for the leaf (NCS4020-B50G) and darker for the frame (NCS5020-B50G).

Other RAL colors are available upon request (to be indicated in the order).

COLORS FOR INTERIOR USE WITH PRICE SUPPLEMENT

Paint for interior use (groups 02 and 03) available in a variety of RAL colors with epoxy-polyester powders. Doors must be protected from atmospheric agents. Sunlight fades the colors.

Distinct from other RAL colours, metallic tinted paints RAL 9006, RAL 9007 (group 3) and RAL 9006 E (group 04) present a finish with a wrinkled structure that requires pre-approval of a sample.



Group 02:							
RAL	RAL	RAL	RAL	RAL	RAL	RAL	RAL
1015	5024	6000	7024	7038	8011	9001	9002
RAL	RAL	RAL					
9011	9016	9018					

Group	Group 03:						
RAL 1001	RAL 1003	RAL 3000	RAL 3003	RAL 3020	RAL 5012	RAL 5015	RAL 6005
RAL 7001	RAL 7004	RAL 7011	RAL 7030	RAL 7032	RAL 7037	RAL 7040	RAL 7042
RAL 7047	RAL 8017	RAL 8019	RAL 9005	RAL 9006*	RAL 9007*		

*requires pre-approval of a sample.



Paint for exterior use (group 04) with polyester powders in various RAL colours.

Group 04:							
RAL 1013E	RAL 3000E	RAL 5010E	RAL 6005E	RAL 7016E	RAL 7024E	RAL 7035E	RAL 9002E
RAL 9006E*	RAL 9010E	NCS 4020E	NCS 5020E				

*requires pre-approval of a sample.

Group 05:

Group 06:

Colors on request only

Colors on request only

COLORS ON REQUEST WITH PRICE SUPPLEMENTS

Paint available for interior and exterior use (group 05) with epoxy-polyester and polyester (respectively) powders in the requested RAL colours. Group 05 does not include special colors, such as metallic, mica, smooth or wrinkled texture and other sample colours like Pantone, NCS, etc.

SPECIAL PAINTING ON REQUEST WITH PRICE SUPPLEMENTS

Bacterial proof painting

Paint available for interior and exterior (group 06) with epoxy-polyester and polyester with silver ions additives. On surface painted with this particular treatment, germs are hindered to take root and proliferate, offering good resistance to routine cleaning. Particularly suitable for use on doors intended for health care facilities, food industries, schools and child care, etc.

Graffiti proof painting

Paint for exterior (group 06) that allows, through a special solvent, to easily remove the graffiti. It provides long-lasting protection, allowing repeated cleanings without damaging the finish.

PRECAUTIONS

Installation

In case of exterior installation of the doors, in addition to use special paints which are especially designed for this kind of application (see groups 04 and 05), in order to avoid any product degradation, it is important to:

- protect the doors from bad weather and water seeping in;
- avoid direct sun rays and the subsequent warping of the door leaf, especially in case of darker colors.

For more details, refer to the "Notices" section of this brochure.

Cleaning

Water and neutral soap are recommended for the regular cleaning of our products. Do not use common cleaning products (see detergents) and/or other solvents. We shall not be held responsible for any problems that arise if these guidelines are not respected.

Re-painting

- For re-painting, use the following procedure:
- sand and carefully wipe away any dust from the surfaces
- apply a base coat of semi-gloss acrylic (we recommend the product ACRILFIN SL series 567 made by ELCROM -Italy + 20% by weight aliphatic hardener series E872003)
- repaint the surfaces with your choice of lacquers or paints.

Retouching

Upon request, the company Ninz also provides touch-up colors for the required RAL colour paint (nitro/synthetic) in 60 gr. handy bottle with brush cap or in 1,00 kg can.

NDD[®] - Ninz Digital Decor Digital printing for NINZ doors





DESCRIPTION

NDD - Ninz Digital Decor decorative painting.

Graphic illustrations are applied directly to the flat surfaces of the door leaf after it has been painted with a base coat of polymerized powders. Painting with high-resolution digital print using special ink jets. The application of an additional layer of transparent coating ensures optimal protection of the decorative paint.

Decorative NDD painting is available for the entire range of one- and two-leaved Rever, Univer and Proget doors.



NDD[®] - Ninz Digital Decor introduces style and design to metal door products. Ninz doors can be directly printed with either your company's logo or designs, materials and symbols selected from a wide variety of NDD®, or also with your preferred artwork or customized images. NDD® introduces innovations to doors as an architectural entity; introducing NDD® can create added value on socio-cultural, economic and emotional dimensions.

The www.ninz.it website illustrates an infinity of continuously updated decorations that have been categorized into eight groups for rapid review. The groups are listed on the next page.

Laboratory testing executed on NDD® samples	result
500 h exposure test in salt fog	good performance, no sign of deterioration encountered
500 h humidity resistance test	good performance, no deterioration or loss of surface shine
500 h UVA radiation resistance test	good performance, no deterioration or loss of surface shine
Abrasion resistance test after 1000 cycles	the decoration was unaltered
Solvent resistance test	good performance, no deterioration in the decoration or the background paint



ARTLINE This group includes a wide selection of famous artworks drawn from ancient history up to the present day. These extraordinary designs endow the environment with a special atmosphere as an expression of style.



FANTASY NDD is a data bank of exclusive NINZ images and creations.



PATTERN Contains an infinite number of NDD decorations and textures created on customer request and available and useable for a diverse variety of applications.



PHOTOGRAPHS This group contains original photos of country sides, objects, animals, environments, etc., with the appropriate foto resolution.



WOOD This set includes an endless variety of realistic imitations of classic, exotic, special and colored types of wood.



STONES This selection includes an endless variety of realistic imitations of marbles, granites and other stones.



PUBLICITY Transforms Ninz doors into a publicity tool for the company and its products. Printing of the logo integrates the door into the company image. A variety of actual applications are reported here.



SYMBOLS Given the particular importance of this group, a special department has been created for workplace safety symbols, room description/labeling symbols, the simple numbering of rooms, etc.





DECORATIONS FROM OUR DATABASE

Doors with decorative NDD painting are supplied with:

- doorframes in the proposed color
- door leaf rebate in the base color of the leaf itself
- hinges in the frame color
- accessories of the type and finishing according to the Ninz door price lists and brochures
- decoration covering the window frame and/or the central upright, requitre that these are covered with NDD decorated sheet metal

SPECIAL DECORATIONS

New codes and pricing are required for customized decorations and decorations that employ colors not listed in this brochure. In such cases, customers may also be asked to indicate where logos and symbols should be positioned on the door leaf, via the following forms of support:

- **PC-GENERATED FILE** (logos, symbols, designs, etc.) in specialized "Illustrator" or "Freehand" format. Submit the file by e-mail or on a CD/DVD-ROM.
- **DIAPOSITIVE** with a 36 mm or 6 x 6 image of the picture uploaded to a PC using a scanner (professional scanner required). Submit the file (TIF, PDF or JPG format) in **maximum resolution** on CD/DVD-ROM.
- PHOTOGRAPHIC IMAGE made with a digital camera. Submit the file (TIF, PDF or JPG format) in maximum resolution on CD/DVD-ROM.

PROTECTION FOR EXTERIORS

The exterior installation of NDD doors requires specific treatments for preventing the decorations from deteriorating over time. The cost supplement covers all door leaf surfaces except for the leaf rebate.

WOODEN CRATE PACKAGING



The particularity and prestige of NDD decorations requires a special protection of the doors by packaging them in special wooden crates with an additional layer of external nylon wrapping. At the time of ordering, therefore, the additional cost for the wooden crate must be taken into consideration. Customers who opt for standard packaging on pallets must assume full responsibility in case of damage to the product.



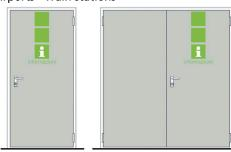
MORE THAN FIREDOORS

NDD[®] - Example applications In different environments



EXAMPLE APPLICATIONS IN TYPICAL SURROUNDINGS






Commercial businesses



Sport centers – Stadiums





Logistic centers





Hotels - Residences





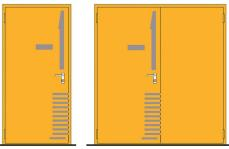
Museums – Historical buildings




Hospitals – Nursing homes



Parking lots



Schools - Universities



Offices







BLACK PLASTIC HANDLES

By default Rever, Univer and Proget doors include safety levers coupled with long plates with cylinder holes. Each handle set includes a patent key insert, a 9 x 9mm square spindle, fastener screws and spacers.

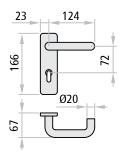
M1 HANDLE

The M1-type handles are supplied as standard for fire-rated Univer, all Proget type doors and, on request, for all other types of NINZ doors.

M1 handles are fire rated consisting of a metal core inside the lever and a galvanized steel cover plate to protect the cylinder hole and have been certified in accordance with DIN 18273:1997-12.

The M1 handle package includes: a pair of black plastic lever with metal cores and galvanized steel installation plates, a pair of black plastic cover plates with patent-type cylinder hole adaptable for installation of Euro profile cylinders, a 125 mm long 9 x 9 square spindle, fastener screws and spacers. The package includes also the hexagonal key for setting of the hinges and fastening of the spring screw.





M1 plastic handle



124

Ø20

Û

2

COLORED HANDLES

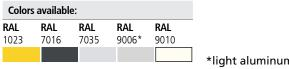
On request, painted resin handles can be provided which match or provide better contrast with the base color of the door.

M1C and M2C handles are fire rated like the M1 handle, and have also been certified in accordance with DIN 18273:1997-12.

The M1C and M2C handles package consist of: one pair of lever handles (M1C) or the handle/ doorknob combination (M2C) made of plastic with a metal core and galvanized steel installation plate, a pair of plastic cover plates with a Euro profile cylinder hole, a 9x9mm square spindle, fastener screws and spacers.



M1C handle colored RAL1023



*light aluminum

STAINLESS STEEL HANDLES

On request, brushed stainless steel AISI 304 levers and cover plates can be provided which endow the product with a higher quality while at the same time ensuring optimal corrosion resistance and a noteworthy robustness of the entire set.

In addition, M1X, M2X, M11X and M20X handles are equipped with a return spring that maintains perfect alignment with the geometry of the door.

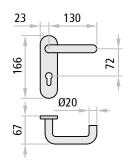
They are mounted on a galvanized steel mechanism and are supplied with fastener screws, spacers and a 9x9mm square spindle (where required).

NOTE

Euro profile cylinder to be ordered separately (except for M11X and M20X handles).

Only M1C, M1X and M11X models are combinable with the three point locking mechanism.





M1X stainless steel handle



HANDLES

Rever, Univer and Proget doors may be equipped on request with handles with special functions other than those provided by standard handles.

Versions					description	functioning	use
	M1, M1R, M	1C	M1X		handle/handle combination with cylinder hole on both sides. For combination with lock with an inter-axis distance of 72 mm (015)	door opening by handle or key from both sides	applications in which both door opening di- rections are accessible without key
	M2, M20	P	M2X		handle/doorknob combina- tion with cylinder hole on both sides. For combination with lock with an inter-axis distance of 72 mm (015)	the doorknob side requires the key for opening	applications in which only one of the door opening directions is accessible with a key
	M4	\$ ()	M4X		doorknob/doorknob combi- nation with cylinder hole on both sides. For combination with lock with an inter-axis distance of 72 mm (015)	both sides require the key for opening. The doorknobs serve for pushing or pulling the door	applications in which both door opening di- rections are accessible by key only
	M5	ß	M5X	Q	plate/plate combination with cylinder hole on both sides. For combination with lock with an inter-axis distance of 72 mm (015)	both sides require the key for opening	applications in techni- cal rooms with doors that usually remain closed and require key for opening
	M9	\$ ()	M9X	P	doorknob/plate combina- tion with cylinder hole on both sides. For combination with lock with an inter-axis distance of 72 mm (015)	both sides require the key for opening. The doorknob serves for pulling the door	applications in which both door opening di- rections are accessible by key only
	M11		M11X		handle/handle combination without cylinder hole. For combination with lock with an inter-axis distance of 72 mm (015)	opening is possible at any time using the handle	applications in which the door never needs to be locked
	M20		M20X	8	handle/handle and thumbturn latch combination for interior closure. For combination with lock with star-shaped spindles only (Stel 15)	closure using thumbturn latch from inside. Emergency opening from outside with screwdriver	typical closure for bathroom doors

NOTE

For stainless steel handle the Euro profile cylinder must be ordered separately (except for M11X and M20X handles). Only M1, M1C, M1X, M11 and M11X models are combinable with the three point locking mechanism.

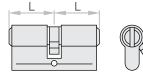


CYLINDERS

On request Rever, Univer and Proget doors with standard locks (Std 015), MAC2 system control access locks or threepoint locking mechanisms (3vie PRO) may be supplied with a Euro profile cylinder with three keys.

They may also be provided in unique coding or group coded versions, or in combination with unique or group mastering.

Cylinders for handles





Lengths available

40/40

35/35

30/30



60 mm

50 mm

40 mm

Nickel-plated cylinder equipped with 3 keys

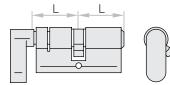
Versions available

standard cylinder					
single coded cylinder					
group coded cylinder					
sample key coded cylinder					
single mastered cylinder					
group mastered cylinder					

ATTENTION

It is important to specify MAC lock combinations in the order.

Cylinders with thumbturn latch







for door leaf thickness

Nickel-plated cylinder with chrome-plated thumbturn latch equipped with 3 keys

Versions available

standard cylinder with thumbturn latch					
group coded cylinder with thumbturn latch					
sample key coded cylinder with thumbturn latch					
single mastered cylinder with thumbturn latch					
group mastered cylinder with thumbturn latch					
mastered and emergency cylinder with thumbturn latch					

NOTE

Cylinders to be combined with locks of NINZ doors must meet DIN 18254 standards.

Main, master and/or emergency key (or keys) should be ordered separately - they are not included with the cylinder.

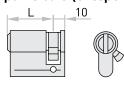
Lengths available	for door leaf thickness			
40/40	60 mm			
35/35	50 mm			
30/30	40 mm			



CYLINDERS FOR PANIC BARS AND MSC HANDLES

Standard panic bars are supplied with a Euro profile cylinder with three keys. Cylinders with single coding, grouped coding or in combination with single or grouped mastering.

Cylinders to be combined with MSC handle and panic bars (except EXUS DC)





Nickel-plated cylinder equipped with 3 keys

Versions available

standard half cylinder					
single coded half cylinder					
group coded half cylinder					
sample key coded half cylinder					
single mastered half cylinder					
group mastered half cylinder					

Lengths available for door leaf thickness 40/10 60 mm 35/10 50 mm 30/10 40 mm

ATTENTION

It is important to specify MAC lock combinations in the order.

Cylinders to be combined with EXUS DC panic bars



Nickel-plated cylinder equipped with 3 keys.

Versions available

standard cylinder					
single coded cylinder					
group coded cylinder					
sample key coded cylinder					
single mastered cylinder					
group mastered cylinder					

NOTE

Cylinders to be combined with the locks of NINZ doors must meet DIN 18254 standards.

Main, master and/or emergency key (or keys) should be ordered separately - they are not included with the cyl-inder.



Lengths available	for door leaf thickness
45/40	60 mm
40/40	50 mm
35/35	40 mm

CONFIGURED AS NEEDED!

NINZ asks its partners to specify the system in the form of a key plan which, when prepared with care, serves as a map for optimizing the required intervention times (from order to installation) while ensuring that the mastering system meets the specific needs being requested.

Here are a few of the configurations that are available:

1) Standard

Cylinders with different keys.

2) Single coded

Cylinders with the same keys.

3) Grouped coded

Cylinders from the same group are coded alike.

4) Main/master key systems

Grouped master key system in which each cylinder can be opened with its own key or with a master key that can open cylinders from one group but not others; a general master key can open all cylinders from all different groups. Standard cylinders closed from the interior with a thumbturn latch cannot be opened with the main/master key.

5) Frictioned emergency

"Frictioned cylinder" means that the main or master key can only open doors that have not been closed from inside, while the same doors can still be opened with the emergency key.

6) Encrypted with sample key

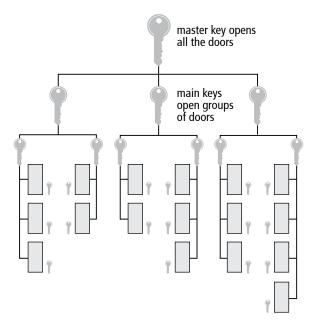
Sample key coding allows for cylinders to be coded on the basis of a sample key supplied by the customer.

KEYS

The order should specify the number of keys to be supplied with the mastered cylinders.

Versions	available

normal key	opens the single door only
main key	opens all doors from the same group
master key	opens all the doors that have grouped mastering
emergency key	opens all doors



Key plan example for master key systems.



Key



DOOR CLOSER

The door closer regulates the closure of the door so that the door leaf returns properly to its final closed position after being released. Regulation is influenced by closure force, speed and the final impact.

Although Univer and Proget doors are equipped with spring hinges for automatic closure, the installation of door closers is recommended for wide and/or heavy doors and/or in the presence of windows on the leaf.

The door closer product is addressed by EU directive 89/106/CEE, which means it is subject to **C C** marking.

CP1 with scissor arm

C€ marked in conformity with EN 1154.

Rever, Univer and Proget doors are available, on request, with an overhead CP1 door closer with a silver-colored scissor arm.

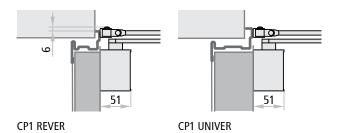
The silver-colored CP1-G door closer is available for Proget doors, for installation on the push side of the door.

The CP1/CP1-G can be used for fire rated doors and is classified for 180° closure with a force varying from 3 to 4. Proget doors ordered with CP1 are provided with predrilled installation holes on the door leaf and the frame. Standard Univer and Proget doors include internal rein-

NOTE

Arm protrusion = 290 mm

forcements for the CP1 application.



CP2 with slide channel

C€ marked in conformity with EN 1154.

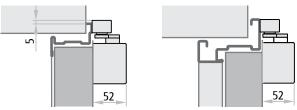
On request Rever, Univer and Proget doors are available with an overhead CP2 door closer with slide channel. Relative to the CP1, the advantage of this system is the absence of a protruding of scissor arm.

The CP2 is suited for use on fire rated doors and has been classified for 180° closure with force level 4.

The silver-colored CP2-G door closer is available for Proget doors, for installation on the push side of the door, with force level 3.

Minimum wall opening width of 1200 mm for two leaved doors with two CP2/CP2-G applied.

Proget doors ordered with CP2 are provided with predrilled installation holes on the door leaf and the frame. Standard Univer and Proget doors include internal reinforcements for the CP2 application.

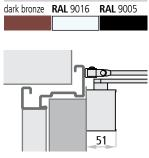


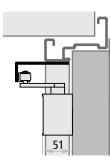
CP2 UNIVER





Optional colors (except CP1-G):

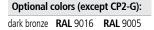


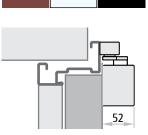


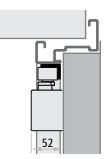
CP1 PROGET (from pull side)

CP1-G PROGET (from push side)









CP2 PROGET (from pull side)

CP2-G PROGET (from push side)



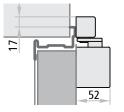
CP2-EMF with slide channel and electro-mechanical hold open device

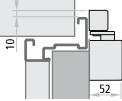
CE marked in conformity with EN 1154 and EN 1155. The CP2–EMF differs from the CP2 in that it has an electro-mechanical hold-open device that allows the door leaf to be locked at an angle ranging from 80° to 120°. During alarms or power outages, the hold-open device is unlocked and the door is closed by the door closer.

The CP2-EMF can be used on fire doors and has a maximum opening range of 120°, with a closing force set at 4. Minimum wall opening width of 1200 mm for two leaved doors with two CP2-EMF applied.

Proget doors ordered with CP2-EMF are provided with pre-drilled installation holes on the door leaf and the frame. Standard Univer and Proget doors include internal reinforcements for the CP2-EMF application.







CP2 EMF UNIVER

CP2 EMF PROGET

maximum opening in the absence of obstacles

	maximum opening in the absence of obstacles						
Model	one-leaved door	active leaf	inactive leaf	power supply	absorption	CE certification	standard
CP1 - CP1-G	180°	180°	180°	-	-	0432-BPR-0054	EN 1154
CP2	175°	175°	175°	-	-	0432-BPR-0051	EN 1154
CP2-G	120°	120°	120°	-	-	0432-BPR-0051	EN 1154
CP2-EMF	120°	120°	120°	24V DC	58,3 mA	0432-BPR-0051 0432-BPR-0025	EN 1154 EN 1155
CP2-EMF-V	120°	120°	120°	48V DC	45,8 mA	0432-BPR-0051 0432-BPR-0025	EN 1154 EN 1155

NOTE

For the automatic closing of doors exposed to strong winds, the use of a door closer with a higher closing force is recommended.

For UNIVER - PROGET fire doors



CLOSING REGULATOR

Closing regulators administer the closure of two-leaved doors so that the inactive leaf is overlaid on the active leaf upon final closure. This is why it is mandatory to apply closing regulators to all two-leaved fire doors.

RC/STD

C€ marked in conformity with EN 1158.

The RC/STD closing regulator device is distinct from the door closer and is a standard element of all Univer and Proget two-leaved fire doors.

In Proget doors the closing regulator is inserted into the upper horizontal groove of the frame, while in Univer doors it is supplied separately with an anchoring rod to be installed on site. In comparison with other regulators which are separate from the door closer, the advantage of the RC/STD regulator is that it is not visible when the door is closed.

The RC/STD regulator is suited for use on fire doors and is classified for forces ranging from 3 to 5.

ATTENTION

In case of two-leaved Proget fire-rated doors with environmental characteristics it is mandatory to apply the RC2 closing regulator (to be ordered separatley) instead of the RC/STD.

RC2 system

C€ marked in conformity with EN 1154 and EN 1158.

The self-closing RC2 system for the self closing of twoleaved doors incorporate two CP2 with force EN 4 with a slide channel and a regulator integrated in the upper sliding guide. The entire system is silver colored.

The silver-colored RC2-G system is available for Proget doors, for installation on the push side of the door, with force EN 3.

Proget fire doors with environmental characteristics must be ordered endowed with the RC2 system.

On request, two-leaved Univer and Proget doors are available with an RC2 regulator instead of the RC/STD.

The RC2/RC2-G system presents clear advantages:

- no protruding door-closer arms
- regulator concealed in the upper guide (even when the door is open)
- controlled closure of both leaves

The RC2 regulator is suited for use on fire doors and is classified for both door closers with force EN 4; the RC2-G regulator is suited for use on Proget fire doors (installation form pull side) and is classified for both door closers with force EN 3.

Minimum wall opening width: 1200 mm for the RC2; 1500 mm for the RC2-G. Minimum inactiv leaf width: 370 mm for the RC2; 600 mm for the RC2-G.

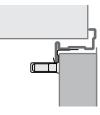
Proget doors ordered with RC2 are provided with predrilled holes for the installation of two CP2 door closers on the leaves and the slide channel on the frame. The installation holes in Univer doors need to be drilled on site for anchoring to the internal reinforcement of the leaves.

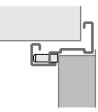
There are two systems for applying it to the door:

 separated from the self-closing system of the spring hinge or the door closer

- incorporated into the closure system of the door closer Closing regulators are addressed by EU directive 89/106/ CEE, which means they are subject to **C €** marking.



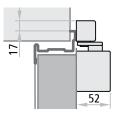


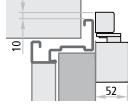


UNIVER

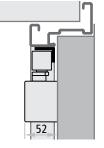
PROGET







RC2 UNIVER



RC2 PROGET (from pull side)

Optional colors (except RC2-G):			
dark bronze	RAL 9016	RAL 9005	

RC2-G PROGET (from push side)

Closing regulators

For UNIVER - PROGET fire doors



RC2–EMF1 system

C ϵ marked in conformity with EN 1154, EN 1158 and EN 1155. The RC2–EMF1 system differs from the RC2 in that it has an electro-mechanical hold-open device that allows the door leaf to be locked at an angle ranging from approx. 80° to 130°. The active leaf is held open by the closing regulator system. During alarms or power outages, the hold-open system is unlocked and the door is closed by the door closer. The entire system is provided in the standard silver color.

The RC2-EMF1 system presents multiple advantages:

- possibility of holding the leaves open in the desired position
- no visible magnets
- no protruding door closer arms
- regulator concealed in the upper guide (even when the door is open)
- controlled closure of both leaves

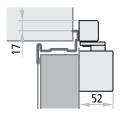
The RC2-EMF1 system is suited for use on fire rated doors and is classified for both door closers with force level EN 4. Minimum wall opening width of 1200 mm and minimum of 370 mm for the inactive leaf.

Proget doors ordered with RC2-EMF1 are provided with pre-drilled installation holes on the door leaf and the frame. The Univer door series includes internal reinforcements for application of the two door closers.

vinum opening in the abconce of obstacles



10



RC2-EMF1 UNIVER

RC2-EMF1 PROGET

	maximum opening in the absence of obstacles						
Model	active leaf	inactive leaf	power supply	absorption	CE certification	standard	
RC/STD	180°	180°	-	-	0425-ICIM-1153	EN 1158	
RC2	175°	175°	-	-	0432-BPR-0051 0432-BPR-0026	EN 1154 EN 1158	
RC2-G	120°	120°	-	-	0432-BPR-0051 0432-BPR-0026	EN 1154 EN 1158	
RC2-EMF1	175°	130°	24V DC	58,3 mA	0432-BPR-0051 0432-BPR-0025 0432-BPR-0026	EN 1154 EN 1155 EN 1158	
RC2-EMF1-V	175°	130°	48V DC	45,8 mA	0432-BPR-0051 0432-BPR-0025 0432-BPR-0026	EN 1154 EN 1155 EN 1158	

NOTE

For the automatic closing of doors exposed to strong winds, the use of a door closer with a higher closing force is recommended.

JNIVER ire door

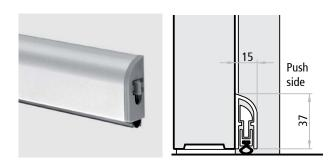


AUTOMATIC DOOR SWEEP

On request, Rever, Univer and Proget doors are available with an automatic door sweep to prevent air drafts from entering through the crack between the leaf and the floor. It complements the FF sealing applied to the frame to provide better acoustic insulation and better air sealing for the door.

It is applied on the push side by using screws to attach it directly to the sheet metal of the door, after which the mechanism is completely covered with an anodized aluminum profile. On request, it can also be provided in the same color as the door leaf.

It is applied on site following door installation so that it can be adjusted to the actual leaf height.



FIELDS OF APPLICATION FOR THE AUTOMATIC DOOR SWEEP

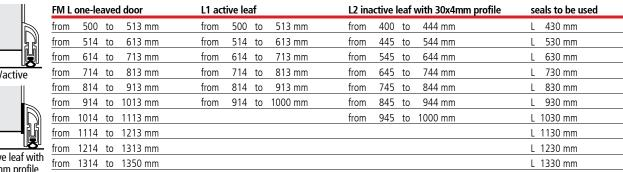
UNIVER fire doors

I.





inactive leaf with 30x4mm profile





26

50

Roofing - Drip-steel profile - Protective plates

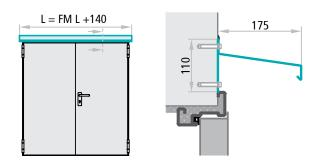
ROOFING

Upon request for Univer and Proget doors, to be ordered together with the door.

Conceived for exterior use of metallic doors, the roofing protects against infiltration of rain from above between the door edge and the rebate of the frame. The small potrusion and RAL painting for exterior use in the same color of the frame complete the design of the door.

To be applied onto the wall, in contact with transom.

Made out of galvanized sheet metal with thickness 10/10 mm, painted with RAL for exterior use (in the frame color), complete with holes for fixing to the wall (screws and plugs excluded). Available for doors with FM L from 500 to 2660 mm (supplied in two elements for FM L > 2360 mm).



ATTENTION

The roofing performs the function of a barrier against vertical rain limited to the upper part of the door. Therefore the roofing does not protect any eventual window or ventilation louvers on the door, so for these cases provide canopies or awnings for a complete protection of the product.

DRIP-STEEL PROFILE

On request for Univer and Proget one-leaved doors. Normally used to prevent condensation from dripping down the door leaf and puddling beneath the door. The profile is made of "Sendzimir" processed galvanized sheet metal painted the color of the door leaf.

It is applied usually on the push side of the leaf on site after being cut to measure, to be attached with the screws provided.

Lengths available	FM L door leaf
828 mm	to 800 mm
928 mm	to 900 mm
1028 mm	to 1000 mm
1378 mm	to 1350 mm

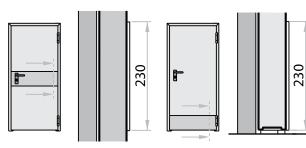
PROTECTIVE PLATES AND KICKPLATES

On request for 1 and 2 leaf Univer and Proget doors, specifying the side of application (pull or push).

Their main function is to protect the parts of the door that are vulnerable to being scraped by carts, hospital beds, etc.

They are made of AISI 304 brushed stainless steel sheet metal with a standard height of 230 mm.

For on-site attachment with two-sided adhesive factory applied on the back, at the bottom of the door (kick plate) or at handle height (protective plate).



Protection plates



Holes are factory prepared for the passage of the handle panel and cylinder



Example of application on the push side

MAC® Multifunctional Access Control

Controlled opening system



Installation on the door of MAC and MAC FAILSAFE systems allows to control access by electric impulse. The particularity of the MAC and MAC FAILSAFE system is to integrate all command and control functions in the lock, which simplifies the electrical works required on site.

Differences between MAC and MAC FAILSAFE systems:

- the MAC systems, in the event of a power failure, allow the opening only via key or panic/emergency exit device. Thus MAC systems are recommended in situations where the door shall remain closed, even in case of power failure.
- the MAC FAILSAFE systems guarantee access in the situation of power failure. Thus MAC FAILSAFE systems are recommended in situations where free passage must be assured, even in case of power failure.

The MAC system offers multiple advantages, such as:

- possibility of 12 or 24V AC/DC power supplies, which avoids problems due to inadequate voltage
- low current absorption:
- at 12V the startup current is 500mA for the first 5-6 sec., before changing to a 250mA maintenance current
- at 24V the startup current is 1A for 300 millisec., before settling to 500mA for 4-5 sec. and finally changing to a 250mA maintenance current for the remaining 25 sec.
- timer incorporated, time set at 30 sec., eliminating the need for external timers. Further, in case of delivery with the door with automatic reset function (reset of the timer) for every door opening
- red/green LED on the cover plate to prevent useless forcing of the handle by signaling whether the opening system is active or not
- possibility of continuous handle activation (always open when desired)
- ready for the connection of a optional remote LED (not supplied) for remote signaling of lock activation/deactivation
- guaranteed access in case of power failure (only for FAILSAFE version)

The MAC and MAC FAILSAFE systems can be delivered installed onto the door with internal wiring through the leaf and electrical contacts between the leaf and the door-frame. The KIT includes a flexible cable sleeve and the electrical cables are to be installed externally.

NOTE

Before the installation of doors with MAC locks it is necessary to prepare the power supply (active door leaf side in case of double leaved doors) at a height of approx. 800mm from the finished floor level and in proximity of the wall angle, where the door frame will be mounted. The power wires must have a section of 0,75-1,0mm² and must be flexible.





Plastic handle with LEDs

Stainless steel handle with LEDs



Double electrical contacts between leaf and doorframe

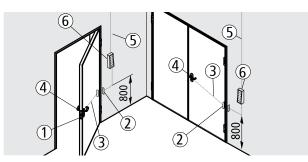


Diagram of components

Delivery together with the door features these installed accessories: lock with solenoid and electronic chip with timer incorporated (1), double electrical contacts between leaf and frame (2), internal wiring inside the leaf (3); supplied to be installed: handle and cover plate with red/green LED and connectors (4). Not included: power supply for doorframe contacts (5), opening button and command accessories (6).

Unlike the delivery together with the door, the KIT (supplied separately from the door) offers a flexible cable sleeve between the door leaf and the power supply instead of the double electrical contacts. In case of a handle the installation of a cable duct onto the door leaf (not supplied) is necessary for the power supply.

Controlled opening system



MAC1 AND MAC1 FAILSAFE SYSTEM

Door opening in case of power failure (LED off)

- MAC1: from pull side only by key; from push side by panic bar or emergency handle.
- MAC1 FAILSAFE: from pull side by handle (or key); from push side by panic bar or emergency handle.

Operating mode

The system controls access from the pull side of the door. With the lock locked by key, the access consent is possible via electric impulse (button, badge reader, etc.), which gives power supply in case of MAC1 or it turn off in case of MAC1 FAILSAFE, while opening is always possible from the push side by means of the panic bar or emergency handle. Activation of the handle is signaled by illumination of the "green LED," while the "red LED" indicates when the handle is idle. Both LEDs are off when no power is being supplied.

Timed function

In this mode, the activation time lasts 30 seconds before the handle is returned to idle. In case of delivery with the door, if the door is opened within the 30 seconds, the timer is automatically reset to zero.

Continuous "day time" function

In this mode the handle is continuously enabled by an electric switch (not supplied) for a longer period (for example during the day), which keeps the lock always enabled. The green LED remains switched on (not valid for the "Kit" version) and is switched off only for the period between the door's opening and its fully closure.

MAC1 can be combined with any BM type panic bar and M3 emergency handles (to be ordered on the side).



EX DC BM





SL BM



MAC2 AND MAC2 FAILSAFE SYSTEM

Door opening in case of power failure (LED off)

- MAC2: from both sides by key only.
- MAC2 FAILSAFE: from both sides by handle (or key).

Operating mode

The system controls access from both sides of the door. With the lock locked by key, the access consent is possible via electric impulse (button, badge reader, etc.), which gives power supply in case of MAC2 or it turn off in case of MAC2 FAILSAFE. Activation of both handles is signaled by illumination of the "green LED," with the "red LED" signaling when the handles are idle. Both LEDs are off when no power is being supplied.

Timed function

In this mode, the activation time lasts 30 seconds before both handles are returned to idle. In case of delivery with the door, if the door is opened within the 30 seconds, the timer is automatically reset to zero.

Continuous "day time" function

In this mode both handles are continuously enabled by an electric switch (not supplied) for a longer period (for example during the day), which keeps the lock always enabled. The green LEDs remain switched on (not valid for the "Kit" version) and are switched off only for the period between the door's opening and its fully closure.

MAC2 standard delivery with M1 plastic handle. Upon request an M1X stainless steel handle can be delivered (to be ordered on the side).



Controlled opening system



MAC3 AND MAC3 FAILSAFE SYSTEM

Door opening in case of power failure (LED off)

- MAC3: from push side only by key; from pull side by the M3tir/M3Xtir emergency handle.
- MAC3 FAILSAFE: from push side by handle (or key); from pull side by the M3tir/M3Xtir emergency handle.

Operating mode

The system controls access from the push side of the door. With the lock locked by key, the access consent is possible via electric impulse (button, badge reader, etc.), which gives power supply in case of MAC3 or it turn off in case of MAC3 FAILSAFE, while opening is always possible from the pull side by means of the emergency handle. Activation of the handle is signaled by illumination of the "green LED," while the "red LED" indicates when the handle is idle. Both LEDs are off when no power is being supplied.

Timed function

In this mode, the activation time lasts 30 seconds before the handle is returned to idle. In case of delivery with the door, if the door is opened within the 30 seconds, the timer is automatically reset to zero.

Continuous "day time" function

In this mode the handle is continuously enabled by an electric switch (not supplied) for a longer period (for example during the day), which keeps the lock always enabled. The green LED remains switched on (not valid for the "Kit" version) and is switched off only for the period between the door's opening and its fully closure.

MAC3 standard delivery with M3tir plastic handle. Upon request an M3Xtir stainless steel handle can be delivered (to be ordered on the side).



M3tir

NOTE

Before the installation of doors with MAC locks it is necessary to prepare the power supply (active door leaf side in case of double leaved doors) at a height of approx. 800mm from the finished floor level and in proximity of the wall angle, where the door frame will be mounted. The power wires must have a section of 0,75-1,0mm² and must be flexible.

Electric handles

Controlled opening system



ELM/MT MULTI-VOLTAGE ELECTRIC HANDLE

Controlled door opening system that employs an electronic device to activate the handle. The latter is equipped with an internal timer with a 30 seconds time allowance for opening the door, after which the electric handle is deactivated. The handle can be activated for longer time periods by means of the electrical switch.

The illumination of a green LED and sounding of an acoustic signal (buzzer) indicate handle activation, while a red LED indicates deactivation.

When ordered together with the door, the ELM/mt system includes:

electric handle, electrical contacts between the leaf and the frame, power cable inside the door connected to electrical contacts, command panel, lock and fixing screws.

If ordered separately from the door, the system includes: electric handle, command panel and fixing screws.

ELM/CISA MULTI-VOLTAGE ELECTRIC HANDLE

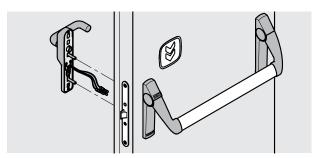
Controlled door opening system that employs an electronic device to activate the handle. Equipped with a separate timer (for insertion into the switch box) which can be set for different opening times: from a minimum of 0,1 second to a maximum of 10 days.

Equipped with green LED that signal activation of the handle.

The ELM/cisa system includes: electric handles, 2 meters of power cable, cable sleeve for the connection between the leaf and the frame, 8/9 square spindle, fixing screws, adjustable timer packaged separately.w

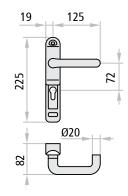
PANIC BARS FOR COMBINATION WITH ELM/MT OR ELM/CISA ELECTRIC HANDLES

The controlled opening direction is from the pull side of the door (electric handle side). Locking the lock by key blocks the electric handle functioning, while opening is still possible via the panic bar on the push side. Use: one- or two-leaved doors for anti-panic exits when access control is desired on the pull side.



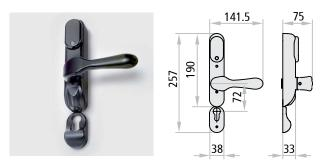




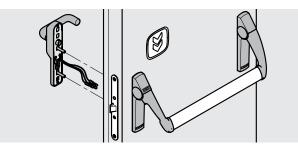


Technical data

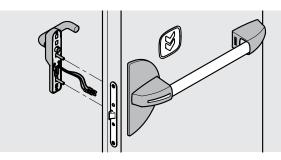
power supply	12-24V AC/DC
current absorbed	at 12 V: 500 mA - at 24 V: 200 mA
startup current	at 12 V: 700 mA - at 24 V: 300 mA
minimum operating temperature	-5°C



Technical data	
power supply	12-24V AC/DC
current	absorbed: 360 mA - startup: 800 mA
operational temperature	-20°C ÷ +80°C



Exus



Controlled opening system



HANDLES FOR COMBINATION WITH ELM/MT OR ELM/CISA ELECTRIC HANDLES

MSC, MSC-X

Use: one- or two-leaved doors when control is desired for one of the two opening directions. Locking with the key blocks opening in both directions.

Controlled opening may be for either the push or pull direction, depending on where the electric handle is applied.

MCC/S, MCC/S-X

Use: for one- or two-leaved doors where access is to be controlled from the pull side only (electric handle side). Locking with the key blocks opening from the push side, but not from the side where the electric handle is applied.

MCC/T, MCC/T-X

Use: for one- or two-leaved doors where access is to be controlled from the push side only (electric handle side). Locking with the key blocks opening from the pull side, but not from the side where the electric handle is applied.

EMERGENCY HANDLES FOR COMBINATION WITH ELM/MT ELECTRIC HANDLE

M3, M3X

Use: one- or two-leaved doors for emergency exits when access control is desired on the pull side.

The controlled opening direction is from the pull side of the door (electric handle side). Locking the lock by key blocks the operation of the electric handle, while opening remains possible via the M3 or M3X emergency handle.

HOT-CIL, HOT-CIL-X

Use: for hotel rooms doors.

The controlled opening direction is from the push side of the door (electric handle side). Opening from push side is possible with an electric consent at the electric handle. Opening is always possible from the room side of the door via the HOT-CIL or HOT-CIL-X emergency handle, also in case of lock locked by thumbturn latch.

ELECTROMAGNETIC SENSOR

The electromagnetic sensor allows to verify the position of the door leaf. To be applied to the door, composed of two elements: one electromagnetic sensor with two cables and one magnet.

Technical data

maximum voltage	200 V DC / 500 mA with resistive load
internal switch contact	n.o. (n.c. with magnet aligned)
operational temperature	+5 / +40 °C





MCC/S

MSC



MCC/T

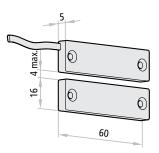




M3

HOT-CIL





Controlled opening system

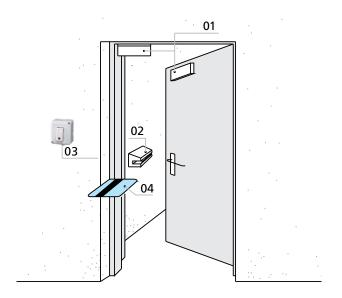
DOOR BLOCKING ELECTROMAGNET

This system is for use in special situations when the doors remain closed and should only be opened with electrical consent. The electrically powered electromagnet holds the door closed with a holding force of approximately 300kg, rendering the action of the handle ineffective. Only electrical commands (badge reader, key button, etc.) or electrical consent from the fire detector system can deactivate the electromagnet making a door opening possible.

Operating mode

The door is held closed by the electromagnet (01) and the bolt of the lock. Opening from the outside can happen via magnetic card (04) using the Badge reader (02) of the card control system or any other system of choice and by retracting the bolt using the handle or key.

From the inside, the deactivation of the electromagnet is caused by the unlock button (03) (also remotely) or with the same system used for the pull side, while the locking bolt must still be retracted using the handle or key. The activated electromagnet signals its state with a red LED, whereas the green LED signals the temporary deactivation. Further a relay AC/DC signaling the electromagnetic state is supplied.



NOTE

Unlocking of the door is only possible if the door is not locked by key.

Technical data

power supply	12/24V DC	time delay	0 ÷ 90 sec.
current absorbed	500mA at 12V DC - 250mA at 24V DC	electromagnetic compatibility standard	EMC - UNI CEI 70011
force	up to 300kg.	certificate Nr.	0123/02

COMPONENTS INCLUDED WITH THE DOOR BLOCKING ELECTROMAGNET

For Proget doors

Door blocking electromagnet, withstanding force 300kg, 12/24V DC, fastener plate, anchor with stainless steel fastener backplate.

For Rever/Univer doors

Door blocking electromagnet, withstanding force 300kg, 12/24V DC, fastener plate and angle bar, anchor with stainless steel fastener backplate.

Control system:

- "Access" code keypad
- Card-based control system
- Biometric fingerprint reader
- Unlock button

NOTE

Detailed specifications for the Control system are found on the "Command accessories" page.





PROGET electromagnet

REVER/UNIVER electromagnet



Power supply/command accessories

For MAC®- ELM/mt- ELM/cisa- Door blocking electromagnet-controlled opening systems



CONTROL SYSTEMS AND RELATED ACCESSORIES

"Access" code keypad

Keypad with 10 numeric buttons plus an Enter key, including control unit for 1 door, timer incorporated (0,5+25 sec.)and flat cable. Up to 500 recordable different codes, composed from 1 to 10 digits.

Technical data

power supply	12 ÷ 18 V AC/DC
output	relay

Card-based control system

Card control system, including control unit for 1 door, timer and AC adapter incorporated, badge reader, flat cable, three blank badges and a coded badge. Management of access control for multiple doors by P.C.

Technical data	
power supply	230 V AC
output	12 V DC, max. 0,5 A

Biometric fingerprint reader

Biometric reader for reading of fingerprints and transformation into key codes. Includes an internal unit for registering, memorizing and cancelling users, external unit for the reading of fingerprints and an autonomous low voltage AC adapter. The power supply for the management of the door is not included.

Technical data

power supply	230 V AC
output	relay

Unlock button

Unlock button with white casing and control light.

Power supply Switching

Can be combined with "Access code keypad", with "Biometric fingerprint reader" and for the management of:

- max. Nr. 10 MAC[®] Multifunction Access Control *
- or max. Nr. 5 Electromagnets door blocking
- or max. Nr. 5 ELM/mt Electric handles *
- or max. Nr. 8 ELM/cisa Electric handles *

* provided that they are not commanded simultaneously

Technical data

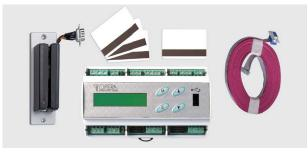
power supply	230 V AC
output	12 V DC - 3 A

NOTE

It is possible to wire a couple of buffer batteries to the power supply switching (see "Door-holding systems").



"Access" code keypad



Card-based control system



Biometric fingerprint reader



Unlock button



Power supply switching

Door-holding systems

For fire doors and gates

C2 MONO-ZONE CENTRAL UNIT


Certified in accordance with EN 54-2 and EN 54-4 standards. The central unit designed and built in conformity with UNI EN 54 standards, which regulate unit for fire alarms and related accessories which each must conform with EN 54 standards.

To use for the management of the door-holding electromagnets for fire-rated closures. Control all outputs towards the heat and smoke detectors, the alarm activation/ reset buttons, the external siren and the charge of buffer batteries. Any breakdown or manlfunction is signaled by LED on the front panel, and by internal acoustic signal for specific cases. There are three ways to reset alarm or breakdown signal: by a button located near the central unit, or by two other buttons of the front panel, one of which can be activated with key only.

Technical data	
model	52002
primary power supply	230V AC, 100mA, 50-60Hz
auxiliary power supply	2 batteries, 12V DC - 1,1 ÷ 1,3 Ah
"I" current	min. 264mA ÷ max. 424mA
maximum output current battery	300mA
buffer battery charger output	24V DC (27.6V DC)
protection rating	IP30
operational temperature	-5°C ÷ +40°C
operational zones	single zone (mono-zone)
acoustic alarm	internal buzzer
"low battery" signal	intermittent internal buzzer
CE certification	0051-CPD-0264
conformity with standards	EN 54-2 +A1:2006 EN 54-4:1997 + A1:2002 + A1:2006

BUFFER BATTERIES

Pair of rechargeable buffer batteries, 12V DC - 1.2Ah



ATTENTION

According to standard EN 54-4, it is obligatory for the mono-zone central unit to be equipped with:

- Nr. 1 heat/smoke detector RFC certif. EN 54-7
- Nr. 1 pair of buffer batteries
- Nr. 1 external electronic siren certif. EN 54-3
- Nr. 1 alarm activation button certif. EN 54/11
- Nr. 1 fire/failure alarm deactivation button

MANAGES

- max. Nr. 5 RFC heat/smoke detectors
- max. Nr. 5 alarm activation buttons
- max. Nr. 2 electronic sirens
- Nr. 4 EM or EMP or EMr electromagnets
- Nr. 2 buffer batteries





Door-holding systems

For fire doors and gates



RFC HEAT AND SMOKE DETECTOR

Certified in accordance with EN 54-7 standard. RFC heat and smoke detector characterized by white ABS casing. Optical/thermic operation with intervention temperature to be set between 54 and 65°C. To ensure proper functioning, the detectors must be subjected to regular 6-month maintenance checks. Please note that it is inadvisable to position the sensor where strong air currents are present.

Technical data

operational voltage	11 ÷ 33V DC, typically 24V DC
consumption at rest, at 24V DC	67µA
absorption of alarm at 24V DC	45mA
operational temperature	-20°C ÷ +70°C
conformity with standards	EN 54-7

ELECTRONIC SIREN

In red color ABS, includes a volume control function for installation in internal and external environments. The connection is made using double clamps (6) for branching. With 28 or 32 selectable tones and a second tone for two-phase alarms.

Technical data

power supply	9 ÷ 28V DC
absorption by alarm at 12V DC	8mA
absorption by alarm at 24V DC	16mA
protection rating	IP65
operational temperature	-25°C ÷ +70°C
conformity with standard	EN 54-3

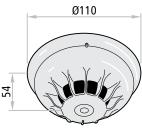
ALARM ACTIVATION BUTTON

In red color ABS with a weight of 110 gr. Pressure on the plastic front plate activates the electrical contact. Re-arming of the contact is executed manually using a key (provided).

Technical data

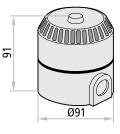
power supply	max. 30V DC	
protection rating	IP41	
operational temperature	max. +65°C	
internal exchange contact	n.o./n.c.	
conformity with standard	EN 54-11	



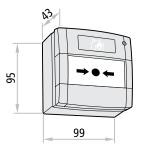












Door-holding systems

For fire doors and gates



ELECTROMAGNETS

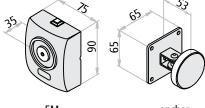
EM wall mounted

EM wall electromagnet with white plastic casing, consisting of a galvanized metal core, both complete with unlock button. Anchor consisting of a nickel-plated plate and jointed baseboard.

Technical data EM - EMP

power supply	24V DC
absorption	60mA
force	50kg.
CE certification	0407-CPD-011 (IG-098-2004) /04
conformity with standard	EN 1155



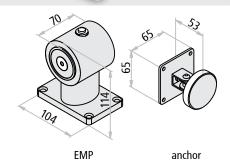


ΕM

anchor

EMP floor mounted

EMP floor electromagnets consisting of a galvanized metal core, both complete with unlock button. Anchor consisting of a nickel-plated plate and jointed baseboard.



EMr with release by pulling

EMr electromagnet does not feature an unlock button as the unlocking is to be done manually by pulling the leaf. The holding force is 50kg, while the release force may be set between 4 and 12kg. This avoid damaging the fixure of the electromagnet on the wall (ripping off the plugs) in particular when mounted onto plasterboard. Housing made of stainless steel.

Technical data

electromagnet overall dimensions	Ø 90 - H 40 mm
anchor protrusion	H 40 or H 80 mm
power supply - absorption	24V DC - 60mA
force - release force	50kg settable between 4 and 12kg.
CE certification	0407-CPD-095 (IG-208-2006)
conformity with standard	EN 1155





ELECTROMAGNETIC DOOR HOLD-OPEN DEVICE

The electromagnetic and wireless door hold-open device, is powered by batteries (supplied) and activated by the fire detection alarm system.

To be applied onto the lower corner of the door leaf, on the push side, allows to hold open the door leaf at any angle between 65° to 180°. Activated simply by foot by fixation of the blocking piston against a floor catch.

Automatic release of the door leaf in the event of fire alarm via acoustic signal of 65 dB with duration of at least 20 seconds.

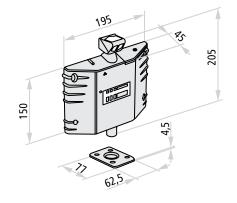
Adjustable sensitivity to allow correct operation in the environment where installed.

Installation of an additional stainless steel kick plate (see dedicated page) on the side of its application is advisable, to protect the painted surface of the door leaf and to reinforce the fixing of the device.

Technical data

power supply	2 long-life alkaline batteries (supplied) duration of 12 month approx.
activation signal	intensity: 65 dB - duration: at least 20 seconds
complementary functions	adjustable sensitivity of the activation signal, programmable automatic night-time release at pre-set time, weekly automated test
CE certification	AE0021
conformity with standard	EN 1155





Emergency handles

UNIVER fire door





PRESENTATION

Emergency exit devices (emergency handles)

Ninz S.p.A. is a leader in fire doors, and has once again reasserted itself as a visionary company with a strong identity created by its continuous research into the design and technology of its own products, such as the new line of emergency exit handles.

emergency exit handles. The handles are $C \in$ marked and pre-certified according to European standard EN 179:2008, which entered in effect January 01, 2010, and which prescribes a several substantial changes that further extend the requirements for maximum safety and ease of opening.

The Kit designed for your needs

When ordered separately from the door, the M3, M3X, M14, M14X, Hot CIL and HOT CIL-X handles are packaged in functional KITs for display and presentation in the most appropriate distribution context.

Packaging in KITs ensures customers, installers and therefore the final users that they are receiving a complete anti-panic system with fully corresponding and CC certified parts.

Certifications and replacements

Given the importance of maintaining the entire system's $C \in C$ conformity, special attention has been paid to replacement parts, which have been subjected to testing in accordance with the EN 179:2008 standard due to their pivotal role in maintaining $C \in C$ certification.

The only way to ensure that the products maintain their original characteristics over time is by using original NINZ replacement parts.

For this reason, the instructions for emergency handles include additional indications regarding proper installation and maintenance plus a exploded assembly drawing that specifies every smallest detail of the certified system with all of the references required for ordering replacement parts.



M3 IN BLACK PLASTIC

Description

Lever handle for emergency exit:

- Reversible for right or left opening
- Applicable to single leaf doors or the active leaf (main leaf) of two-leaved doors located at emergency exits
- Suitable for Rever/Univer/Proget doors and other types of emergency exit doors
- Both the levers and the cover plates are made of black plastic, and the core of the lever and the installation plate are made of galvanized steel
- The lock is anti-panic/fire rated for European profile cylinders
- Cylinder to pass in nickel-plated brass with 3 keys
- Suitable for doors with dimensions up to 1350 x 2880mm/leaf, mass up to 300kg/leaf, with ratings up to El_120 REI120 and smoke resistance, handle protrusion of 67mm

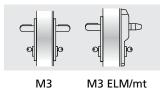
Use

The M3 lever handle for emergency exits is for use on doors designated for emergency situations involving people who are accustomed to using safety exits and their hardware, and who are therefore unlikely to be in a state of panic.

Operating mode

With the lock locked by key, the door can no longer be opened from the pull side, while the door can still be opened using the lever on the push side.

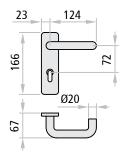
VERSIONS AVAILABLE



VARIATIONS ON REQUEST

- MAC1 type panic lock, including access control mode
- Panic lock with 3 closing points (for multipurpose PRO-GET doors only)
- Mastered or coded cylinders





SUPPLIED TOGETHER WITH THE DOOR

For single leaf or the active leaf of two-leaved doors:

Included (mounted on the door): anti-panic lock with 65mm entrance and the strike box insert.

Included (in the package): Nr. 2 black plastic lever handles, Nr. 2 galvanized steel installation plates, Nr. 2 black plastic cover plates, Nr. 1 split square spindle, Nr. 1 standard nickel-plated cylinder to pass with 3 keys, Nr. 1 adhesive pictogram (green arrow), Nr. 1 instruction/maintenance manual.

Versions available: M3, M3 ELM/mt. ELM electric handle: see the dedicated pages

M3 KIT VERSION

(SUPPLIED SEPARATELY FROM THE DOOR)

KIT for single leaf or the active leaf of two-leaved doors: Specify the leaf thickness in the order.

KIT contents: Nr. 1 anti-panic lock with 65mm entrance, Nr. 1 strike box insert, Nr. 2 black plastic lever handles, Nr. 2 galvanized steel installation plates, Nr. 2 black plastic cover plates, Nr. 1 split square spindle, Nr. 1 standard nickel-plated cylinder to pass with 3 keys, Nr. 1 adhesive pictogram (green arrow), Nr. 1 instruction/maintenance manual.

Versions available: M3



M3X IN STAINLESS STEEL

Description

Lever handle for emergency exit:

- Reversible for right or left opening
- Applicable to single leaf doors or the active leaf (main leaf) of two-leaved doors located at emergency exits
- Suitable for Rever/Univer/Proget doors and other types of emergency exit doors
- The levers as well as the cover plates are made of AISI 304 brushed stainless steel, and the installation plates are made of galvanized steel
- The lock is anti-panic/fire rated for Euro profile cylinders
- Cylinder to pass in nickel-plated brass with 3 keys
- Suitable for doors with dimensions up to 1350 x 2880mm/leaf, mass up to 300kg/leaf, with fire resistance up to El₂120 REI120 and smoke resistance, handle protrusion of 67mm

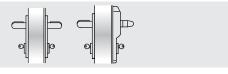
Use

The M3X emergency exit handle are to be applied on doors designated for emergency situations in which the people involved are accustomed to using safety exits and their opening devices, and therefore who are very unlikely to be in a state of panic.

Operating mode

With the lock locked by key, the door can no longer be opened from the pull side, but the door can still be opened from the push side using the handle.

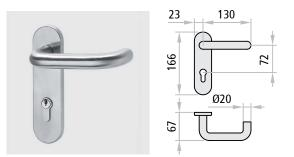
VERSIONS AVAILABLE



M3X M3X ELM/mt

VARIATIONS ON REQUEST

- MAC1 panic lock, including access control system
- Panic lock with 3 closing points (for multipurpose PRO-GET doors only)
- Mastered or coded cylinders



SUPPLIED TOGETHER WITH THE DOOR

For single leaf or the active leaf of two-leaved doors:

Included (mounted on the door): anti-panic lock with 65mm entrance and the strike box insert.

Included (in the package): Nr. 2 lever handles in brushed stainless steel, Nr. 2 galvanized steel installation plates, Nr. 2 cover plates in brushed stainless steel, Nr. 1 split square spindle, Nr. 1 standard nickel-plated cylinder to pass with 3 keys, fastener screws, Nr. 1 adhesive pictogram (green arrow), Nr. 1 instruction/maintenance manual. *Versions available: M3X, M3X ELM/mt.*

ELM electric handle: see the dedicated pages

M3X KIT VERSION (SUPPLIED SEPARATELY FROM THE DOOR)

KIT for single leaf or the active leaf of two-leaved doors: Specify the leaf thickness in the order.

KIT contents: Nr. 1 anti-panic lock with 65mm entrance, Nr. 1 strike box insert, Nr. 2 lever handles in brushed stainless steel, Nr. 2 galvanized steel installation plates, Nr. 2 cover plates in brushed stainless steel, Nr. 1 split square spindle, Nr. 1 standard nickel-plated cylinder to pass with 3 keys, fastener screws, Nr. 1 adhesive pictogram (green arrow), Nr. 1 instruction/maintenance manual. *Versions available: M3X*



M3, M3X CERTIFICATIONS

Suitable for one-leaved doors or the active leaf of twoleaved doors with dimensions up to 1350x2880mm/leaf and a mass up to 300kg/leaf.

M3, M3X DEVICE FOR
EMERGENCY EXITS
Ninz S.p.A. Corso Trento, 2/A I-38061 ALA (TN)/ITALY
10
EN 179:2008
0425
2147-CPD-2010
3 7 7 B 1 4 4 2 A A
tdoors

	ità del prodotti sued in accorda	nformit o di se	à a qu guito i the re	D anto pr dentific quireme	IRI rescr ato a	ECT itto di agli Au	TVE all'Ar rt.1, J in An	5 89/ t.6 par. Art.2 ed	106. 2 lette alleg ar.2 lett	Ato A B) of	e del I del I DPR	OPR OPR	21 21 21	apr apr mil 1	ile 1993, n°246 (l	6/CE Directive) and
ATTESTATO			ne pro	_				CPD			-sprill	1993	. "	240		TIFICATE N
Organismo not	ificato	1			4	<										Notified Boo
ICIM S.p.A Pi		lapel	i, 75	- 200	99	SES	то	SAN	SIOV		11			ld	entification	number: 042
Dati Fabbricani	•	1												Г	Man	ıfacturer detai
Sede legale		NINZ	S.p.	A. Cor	so 1	rent	o, 2/	A 380	61 A	LA (TN	IT.	AL	Y	man	Head office
Unità operativa		-								_						Production unit
Dati prodotto		1												1		Product data
Sistema di attest Norma di riferima		eviato erratu Ili onform	ri ra		art. art. art. art.	MAC 4201 2401 3412 3305 3101 EN	010 006, 001 013 001.	20100 24010 009 (N 1 9:2008	1.041	/042 4010 1010	15,	240	10 (M:	14, 3X) S	·	andard reference
Classificazione		3	7	7	E	3	1	4	4	2	1	A	1	Ą		Classification
	sioni					Nes	sun	a / No	ne							Extension
Eventuali ester						Nes	sun	a / No	10					ļ	suboi	Condition dination of C certificatio
Eventuali cond subordine della	1															
Eventuali ester Eventuali cond subordine della Certificazione (I presente attestato è The pre	E valido esclusi														roved by ICIM S.	

HOT-CIL emergency handle

Emergency handle for internal locks - EN 179:2008



HOT-CIL IN BLACK PLASTIC

Description

Lever handle and fixed doorknob for emergency exits, especially for hotel rooms:

- Reversible for right or left opening
- Normally applied on single leaf doors or the active leaf of two-leaved doors if the inactive leaf normally remains closed and can only be opened manually with the latch bolt (019)
- Suitable for Rever/Univer/Proget doors and other types of emergency exit pull doors
- The lever, doorknob and even the cover plates are made of black plastic, while the core of the lever and the installation plates are made of galvanized steel
- The lock is anti-panic/fire rated pull type for Euro profile cylinders
- Mastered cylinder to pass with thumbturn latch on the pull side made of nickel-plated brass with 3 keys
- Suitable for doors with dimensions up to 1350 x 2880mm/leaf, mass up to 300kg/leaf, with fire rating El_120 - REI120 and smoke resistance, handle protrusion of 67mm

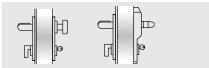
Use

The HOT-CIL emergency exit handle is to be applied on doors designated for emergency situations in which the people involved are accustomed to using safety exits and their opening devices, and who are therefore very unlikely to be in a state of panic.

Operating mode

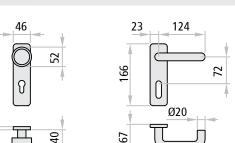
The door can be opened from the push side by key only, while it can be opened at any time from the pull side by pressing the handle, even when the lock is locked using the key. The lock has two bolts that protrude when the key or the thumbturn latch is turned.

VERSIONS AVAILABLE



HOT-CIL HOT-CIL ELM/mt





SUPPLIED TOGETHER WITH THE DOOR

8.5

For the single leaf or active leaf of two-leaved doors (the inactive leaf normally remains closed and can only be opened manually using the bolt lock (019)):

Included (mounted on the door): the anti-panic lock with 65mm entrance and the strike box insert.

Included (in the package): Nr. 1 lever handle and Nr. 1 fixed doorknob in black plastic, Nr. 2 galvanized steel installation plates, Nr. 2 black plastic cover plates, Nr. 1 square spindle, Nr. 1 mastered cylinder with thumbturn latch on the pull side made of nickel-plated brass with 3 keys, fastener screws, Nr. 1 adhesive pictogram (green arrow), Nr. 1 set of instructions for installation/maintenance. Versions available: HOT-CIL, HOT-CIL ELM/mt. ELM electric handle: see the dedicated pages.

HOT-CIL KIT VERSION

(SUPPLIED SEPARATELY FROM THE DOOR)

KIT for single leaf or the active leaf of two-leaved doors (the inactive leaf normally remains closed and can only be opened manually using the bolt lock (019)):

Specify the leaf thickness in the order.

KIT contents: Nr. 1 anti-panic lock with 65mm entrance, Nr. 1 strike box insert, Nr. 1 lever handle and Nr. 1 fixed doorknob in black plastic, Nr. 2 galvanized steel installation plates, Nr. 2 black plastic cover plates, Nr. 1 square spindle, Nr. 1 mastered cylinder with thumbturn latch on the pull side made of nickel-plated brass with 3 keys, fastener screws, Nr. 1 adhesive pictogram (green arrow), Nr. 1 set of instructions for installation/maintenance. *Versions available: HOT-CIL*

HOT-CIL-X IN STAINLESS STEEL

Description

Lever handle and fixed doorknob for emergency exits, especially for hotel rooms:

- Lever handle and fixed doorknob for emergency exits, especially for hotel rooms:
- Reversible for right or left opening
- Normally applied on single leaf doors or the active leaf of two-leaved doors if the inactive leaf normally remains closed and can only be opened manually with the latch bolt (019)
- Suitable for Rever/Univer/Proget doors and other types of emergency exit pull doors
- The lever, doorknob and cover plates are made of AISI 304 brushed stainless steel, while the installation plates are made of galvanized steel
- The lock is anti-panic/fire rated for Euro profile cylinders
- Mastered cylinder to pass with thumbturn latch on the pull side made of nickel-plated brass with 3 keys
- Suitable for doors with dimensions up to 1350x 2880mm/ leaf, mass up to 300kg/leaf, fire rated to EI²120 - REI120 and smoke resistance, handle protrusion of 67mm

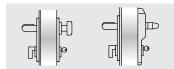
Use

The HOT-CIL-X emergency exit handle is for use on doors designated for emergency situations in which the people involved are accustomed to using safety exits and their opening devices, and who are therefore very unlikely to be in a state of panic.

Operating mode

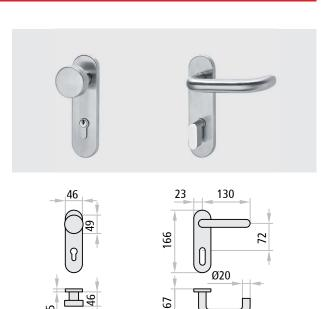
The door can be opened from the push side by key only, while it can be opened at any time from the pull side by pressing the handle, even when the lock is locked using the key. The lock has two bolts that protrude when the key or the thumbturn latch is turned.

VERSIONS AVAILABLE



HOT-CIL-X

HOT-CIL-X ELM/mt



SUPPLIED TOGETHER WITH THE DOOR

For the single leaf or active leaf of two-leaved doors (the inactive leaf normally remains closed and can only be opened manually using the bolt lock (019)):

Included (mounted on the door): the anti-panic lock with 65mm entrance and the strike plate insert.

Included (in the package): Nr. 1 lever handle and Nr. 1 fixed doorknob in brushed stainless steel, Nr. 2 galvanized steel installation plates, Nr. 2 cover plates in brushed stainless steel, Nr. 1 square spindle, Nr. 1 mastered cylinder with thumbturn latch on the pull side made of nickel-plated brass with 3 keys, fastener screws, Nr. 1 adhesive pictogram (green arrow), Nr. 1 set of instructions for installation/maintenance.

Versions available: HOT-CIL-X, HOT-CIL-X ELM/mt. ELM electric handle: see the dedicated pages.

HOT-CIL-X KIT VERSION (SUPPLIED SEPARATELY FROM THE DOOR)

KIT for single leaf or the active leaf of two-leaved doors (the inactive leaf normally remains closed and can only be opened manually using the bolt lock (019)): Specify the leaf thickness in the order.

KIT contents: Nr. 1 anti-panic lock with 65mm entrance, Nr. 1 strike plate insert, Nr. 1 lever handle and Nr. 1 fixed doorknob in brushed stainless steel, Nr. 2 galvanized steel installation plates, Nr. 2 cover plates in brushed stainless steel, Nr. 1 square spindle, Nr. 1 mastered cylinder with thumbturn latch on the pull side made of nickel-plated brass with 3 keys, fastener screws, Nr. 1 adhesive pictogram (green arrow), Nr. 1 set of instructions for installation/maintenance. Versions available: HOT-CIL-X



HOT-CIL, HOT-CIL-X CERTIFICATION

Suitable for one-leaved doors or two-leaved doors with the second leaf semi-fixed and not equipped with emergency or anti-panic devices, with dimensions up to 1350x 2880mm/leaf, mass up to 300kg/leaf.

	HOT-CIL, HOT-CIL-X EMERGENCY EXIT DEVICE
Manufacturer	Ninz S.p.A. Corso Trento, 2/A I-38061 ALA (TN)/ITALY
Year application trademark	10
Nr. and year of the standard	EN 179:2008
Certifying body	0425
C E certificate Nr.	0425-CPR-2149
Classification	3 7 7 B 1 4 4 2 A D
1st Category of use very frequent 2nd Durability 200.000 cycles — 3rd Door mass over 200 kg — 4th Suitable for fire/smoke rated of 5th Safety, suitable for evacuation 6th High corrosion resistance 240 7th Material safety 1000 N — 8th Handle protrusion up to 100 r 9th Activation type with lever han 10th Suited for one-leaved doors, p	noutes



Certificato di costanza delle prestazioni Certificate of constancy of performance

ALLEG

In compliance with Regulat	iostruzione o I lion 305/2011. ducts Certifica	EU of the	European	Parliamen	t and of t	he Council	of 9 Marc	h 2011 (th ict	e Constru	ction
			Mod	lelli / M	odels	HOT-CIL	., HOT-	CIL-X		
NODELLI NODELS	c	ontropi		atura ar art. 32 striking	01001. g plate	011 (AF	sp ti),		24010	15,
	M	aniglie	/ Hand	les art.	310100)1.012 (M2), 31	01017.	002 (M	2X)
CLASSIFICAZIONE	3	7	7	в	1	4	4	2	Α	D
			1	atura ar art. 3201	001.0	51 (016	tir REV	Ŋ,		
		ontropi	astre / 240		1001.0 C3 эx), g plate 20100	51 (016 , 320100 s . 2401 I.023, 3	tir REV 01.050 006, 24 201001	r), (MAC3 101005, .007	24010	
CLASSIFICAZIONE		ontropi	astre / 240	art. 3201 49 (MA striking 11014, 3	1001.0 C3 эx), g plate 20100	51 (016 , 320100 s . 2401 I.023, 3	tir REV 01.050 006, 24 201001	r), (MAC3 101005, .007	24010	
NODELLI MODELS CLASSIFICAZIONE CLASSIFICATION	Ma 3	ontropi aniglie 7	astre / 240 / Hand	art. 320 449 (MA striking 11014, 3 Ves art. B	1001.03 C3 9x), g plate: 20100 310100 1	51 (016 , 320100 s . 2401 1.023, 3 01.009 (3 A PREST	tir REV 01.050 006, 24 201001 M3), 31 4	n), (MAC3 101005, .007 101017. 2	24010	3X)
NODELS	Ma 3	ontropi aniglie 7	astre / 240 / Hand 7	art. 320 449 (MA striking 11014, 3 Ves art. B	1001.0: C3 9x), y plate: 20100 ⁻¹ 310100 1 A DELLL	51 (016 , 320100 s . 2401 1.023, 3 01.009 (3 A PREST	tir REV 01.050 006, 24 201001 M3), 31 4	n), (MAC3 101005, .007 101017. 2	24010	3X)



M14 IN BLACK PLASTIC

Description

Lever handle for emergency exit:

- Reversible for right or left opening
- For application to the inactive leaf of two-leaved doors located at emergency exits
- Suitable for Rever/Univer/Proget doors and other types of emergency exit doors
- The lever and cover plate are both made of black plastic, while the core of the lever and the installation plate are made of galvanized steel (with external installation plate in case of Rever door)
- The safety lock is anti-panic fire rated, activates the vertical rods and ensures automatic closure
- Suitable for doors with dimensions up to 1350x 2880mm/ leaf, mass up to 300kg/leaf, with fire rating El₂120 -REI120 and smoke resistance, handle protrusion of 67mm

Use

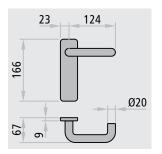
The M14 emergency exit handle is to be applied to doors designated for emergency situations in which the people involved are accustomed to using safety exits and their opening devices, and who are therefore highly unlikely to be in a state of panic.

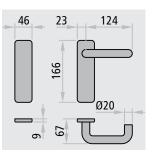
The active (main) leaf must also be equipped with an anti-panic or emergency device.

Operating mode

The M14 emergency device is always used in combination with a second device for safety or emergency exits that is applied to the active (main) leaf, and for this reason does not include external opening door furnitures.

From the push side, opening is possible at any time by pushing on the handle, which causes the vertical rods to retract and at the same time pulls back the bolt of the active leaf's lock, unlatching both doors.





version for Univer/Proget door

version for Rever door

SUPPLIED TOGETHER WITH THE DOOR

For the inactive leaf of two-leaved doors:

Included (mounted on the door): anti-panic safety lock with 80mm entrance, vertical rods, upper locking device, upper strike plate. Included (in the package): Nr. 1 black plastic lever handle with galvanized steel installation plate and blank black plastic cover plate (with external installation plate for Rever doors), Nr. 1 square spindle, Nr. 1 floor-mounted floor catch, Nr. 1 carrier arm (for fire doors only), fastener screws, Nr. 1 adhesive pictogram (green arrow), Nr. 1 set of instructions for installation/maintenance.

M14 KIT VERSION (SUPPLIED SEPARATELY FROM THE DOOR)

KIT for the inactive leaf of two-leaved doors:

Please specify the door type - REVER, UNIVER or PROGET - in the order. *KIT contents:* Nr. 1 anti-panic safety lock with 80mm entrance, Nr. 1 black plastic lever handle with galvanized steel installation plate and blank black plastic cover plate (with external installation plate for Rever doors), Nr. 1 square spindle, Nr. 1 upper locking device (for Rever and Univer multipurpose only), Nr. 1 carrier arm (excluding Rever and Univer multipurpose doors), fastener screws, Nr. 1 adhesive pictogram (green arrow), Nr. 1 set of instructions for installation/maintenance.

Emergency handle for internal locks - EN 179:2008



M14X IN STAINLESS STEEL

Description

Lever handle for emergency exit:

- Reversible for right or left opening
- For application to the inactive leaf of two-leaved doors located at emergency exits
- Suitable for Rever/Univer/Proget doors and other types of emergency exit doors
- The lever and cover plate are both made of AISI 304 brushed stainless steel, while the installation plate is made of galvanized steel (with external installation plate in case of Rever door)
- The safety lock is anti-panic/fire rated, activates the vertical rods and ensures automatic closure
- Suitable for doors with dimensions up to 1350x2880mm/ leaf, mass up to 300kg/leaf, with fire rating El₂120 -REI120 and smoke resistance, handle protrusion of 67mm

Use

The M14X emergency exit handle is to be applied on doors designated for emergency situations in which the people involved are accustomed to using safety exits and their opening devices, and who are therefore highly unlikely to be in a state of panic.

The active (main) leaf must also be equipped with an anti-panic or emergency device.

Operating mode

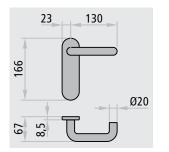
The M14X emergency device is always used in combination with a second device for safety or emergency exits that is applied to the active leaf, and for this reason does not include external opening door furnitures.

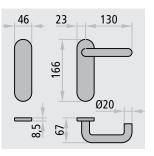
From the push side, opening is possible at any time by pushing on the handle, which causes the vertical rods to retract and at the same time pulls back the bolt of the active leaf's lock, unlatching both doors.

M14, M14X CERTIFICATION

Suited for the inactive leaf of two-leaved doors with dimensions up to 1350x2880mm/leaf, mass up to 300kg/leaf.

Donom	nination	M14, M14X EMERGENCY EXIT
Denon	lination	DEVICE
Manuf	acturer	Ninz S.p.A. Corso Trento, 2/A I-38061 ALA (TN)/ITALY
Year a	pplication trademark	10
Nr. and	l year of the standard	EN 179:2008
Certify	ring body	0425
C€cer	tificate Nr.	2148-CPD-2010
Classif	ication	377B1442AC
2nd I 3rd I 4th 9 5th 9 6th I 7th I 8th I 9th I	Category of use very frequent – Durability 200.000 cycles — Door mass over 200 kg — Suitable for fire/smoke rated doc Safety, suitable for evacuation ro High corrosion resistance 240 h Material safety 1000 N — Handle protrusion up to 100 mm Activation type with lever handle Suited for door: two-leaved, on t	





version for Univer/Proget door

version for Rever door

SUPPLIED TOGETHER WITH THE DOOR

For the inactive leaf of two-leaved doors:

Included (mounted on the door): anti-panic safety lock with 80mm entrance, vertical rods, upper locking device, upper strike plate. Included (in the package): Nr. 1 lever handle in brushed stainless steel with galvanized steel installation plate and blank cover plate in brushed stainless steel (with external installation plate for Rever doors), Nr. 1 square spindle, Nr. 1 floor-mounted door catch, Nr. 1 carrier arm (for fire doors only), fastener screws, Nr. 1 adhesive pictogram (green arrow), Nr. 1 set of instructions for installation/maintenance.

M14X KIT VERSION (SUPPLIED SEPARATELY FROM THE DOOR)

KIT for the inactive leaf of two-leaved doors:

Please specify the door type - REVER, UNIVER or PROGET - in the order. *KIT contents*: Nr. 1 anti-panic safety lock with 80mm entrance, Nr. 1 lever handle in brushed stainless steel with galvanized steel installation plate and blank cover plate in brushed stainless steel (with external installation plate for Rever doors), Nr. 1 square spindle, Nr. 1 upper locking device (for Rever and Univer multipurpose only), Nr. 1 carrier arm (excluding Rever and Univer multipurpose doors), fastener screws, Nr. 1 adhesive pictogram (green arrow), Nr. 1 set of instructions for installation/maintenance.



Questo certificato è rilasciato in conformità a quanto prescritto dall'Art.6 par.2 lettera b) del DPR 21 aprile 1993, n°246 (Direttiva 89/106/CEE) ed attesta la conformità del prodotto di seguito identificato agli Art.1, Art.2 ed allegato A del DPR 21 aprile 1993, n°246 (Direttiva 89/106/CEE) This certificate is issuel in accordance atti the requirements defendi in Arcle 6 par.2 lett. B) of DPR 21m April 1993, n°246 (Direttiva 89/106/CEE) Trais certificate is issuel in accordance atti the requirements defendi in Arcle 6 par.2 lett. B) of DPR 21m April 1993, n°246 (Direttiva 89/106/CEE) Descritto de la conformità de constitucione defendi in Arcle 6 par.2 lett. B) of DPR 21m April 1993, n°246 (Direttiva 89/106/CEE) Descritto de la conformità de constitucione defendi in Arcle 6 par.2 lett. B) of DPR 21m April 1993, n°246 (Direttiva 89/106/CEE) Descritto de la conformità de constitucione defendi in Arcle 6 par.2 lett. B) of DPR 21m April 1993, n°246 (Direttiva 89/106/CEE) Descritto de la conformità de constitucione de la conformación de la

ATTESTATO N	0				214	48	- C	PD	- 2	201	0	_			CI	ERTIFICATE N°	
Organismo not	ificato	1														Notified Body	
ICIM S.p.A Pi	azza Don N	lapell	i, 75	- 20	099 S	SES	ro s	AN	GI	ov	AN	NI		lo	dentification	number: 0425	
Dati Fabbricant	te														Manu	ıfacturer details	
Sede legale		NINZ	S.p./	A. Co	rso Ti	rento	o, 2/A	38	061	A	A	(TI	N) IT.	ALY		Head office	
Unità operativa																Production unit	
Dati prodotto		1														Product datail:	
Tipologia					LEV	401	PIAS	TRA	A	SPI	NTA				MANIGLIA A	Туре	
Denominazione	EMERGE Dispositivo									A LE	VE	R	HANL	OLE (OR PUSH PAD	Denomination	
Denominazione	<u> </u>		emergenza serie "M14" "M14X" e antipanico art. AP020P, AP020U, 3201001.006											Denomination			
	Dispositivo	1															
	Riscontro asta art. 2401046. 2401044. 2401002							-									
	Boccola par	viment	0		art. 2	4010	001.2	2401	007	7, 31	050	91	1, 240				
	Aste vertica	ali			art. 3	art. 3305015, 3305016, 3305002, 3305005											
	Comandi				art. 3	1010	001.0	08 (I	M14	4), 3	101	01	7.004	(M1	4X)		
Sistema di attest	azione della co	onformi	ità	-			1					-		5	System of attestat	ion of conformity	
Norma di riferime	ento					EN	179	200	8						Sta	andard reference	
Classificazione		3	7	7	в		1	4	.	4	2		Α	c		Classification	
Eventuali ester	isioni	Nessuna / None							Extensions								
Eventuali condizioni di subordine della Certificazione CE					Nessuna / None										subor	Condition of C subordination of C certificatio	

Data di emissione	Emissione corrente	Data di scadenza	ICIM S.p.A.
Issue date	Current issue	Expiring date	
12/03/2010	28/04/2010	11/03/2020	Ing. Tullio Badino





PRESENTATION

EXUS[®] panic bars

Ninz S.p.A. is a leader in fire doors, and has once again reasserted itself as a visionary company with a strong identity created by its continuous research into the design and technology of its own products, such as the new line of EXUS® panic bars.

The EXUS® panic bars are C € marked and according to European standard EN 1125:2008, which entered in effect January 01, 2010, and which prescribes a serious of substantial changes that further extend the requirements for maximum safety and ease of opening.

The KIT designed for your needs When ordered separately from the door, the EXUS® series of panic bars is provided in elegant and functional KITs packaged for presentation in the most appropriate format for distribution.

Packaging in KITs ensures customers, installers and therefore the final users that they are receiving a complete anti-panic system with fully corresponding parts which are all $C \in$ certified.

Finishing

Attention to detail and proportions are highlighted by select materials and finishing.

In addition to the **black PLASTIC** version combined with anodized ALUMINUM bars, new combinations include the all brushed STAINLESS STEEL version and the polished chromed ALUMINUM version combined with the anodized ALUMINUM bar. Many other color and surface combinations are possible for equally aesthetic solutions. The particular aesthetics of soft forms is one of the exclusive advantages of EXUS® panic bars, representing the fruit of designs generated in collaboration with Studio MM Design, which has been working with the company for many years.

Certifications and replacements

Given the importance of maintaining the entire system's $\mathbf{C} \in$ conformity, special attention has been paid to replacement parts, which have been subjected to testing in accordance with the EN 1125:2008 standard due to their pivotal role in maintaining $C \in$ certification.

The only way to ensure that the products maintain their original characteristics over time is by using original NINZ replacement parts.

For this reason, the instructions for EXUS® panic bars include additional indications regarding proper installation and maintenance plus a exploded assembly drawing that specifies every smallest detail of the certified system with all of the references required for ordering replacement parts.

With the new EXUS® panic bar, NINZ S.p.A. demonstrates its willingness to believe in market development by investing in designs and company image in order to endow its own products with added value while maintaining highly competitive quality-price ratios.



Brushed STAINLESS STEEL handle

T

NOTE

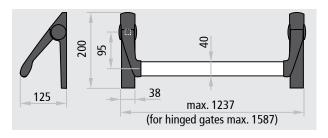
By default external door furniture is provided with the same finishing as the panic bar.





FEATURES

- Newly designed product with state of the art technological concept
- Available several in color and surface combinations: brushed stainless steel for the lever arms and the bar, or aluminum with polished chrome lever arms and anodized aluminum bar, and finally the classic ever-green combination - black plastic lever arms with anodized aluminum bar
- Certified for internal lock with 40 or 65mm entrances for single leaves or active leaves, with 30 or 80mm entrance for inactive leaves and with square spindle rotation of up to 45°
- Possibility of locking by key on the bar side as well
- Reversible for Right or Left mounting
- Protrusion 125mm
- Proposed together with the door or separately in a complete KIT packaged in a black/yellow box
- Label applied to the packaging to identify the product's characteristics
- Wide range of customizations: colored bar, colored or stainless steel handles, lock with access control mechanisms, special coded or mastered cylinders



CERTIFICATION

Suited for one-leaved doors or the active and inactive leaves of two-leaved doors with dimensions up to 1350x2880mm/leaf, mass up to 300kg/leaf.

	EXUS PANIC BAR
Manufacturer	Ninz S.p.A. Corso Trento, 2/A I-38061 ALA (TN)/ITALY
Year application trademark	08
Nr. and year of the standard	EN 1125:2008
Certifying body	0425
C € certificate Nr.	0425 CPD 1228
Classification	3 7 7 B 1 3 2 1 A A
 1st Category of use very frequer 2nd Durability 200.000 cycles – 3rd Door mass over 200 kg – 4th Suitable for fire/smoke rated 5th Safety, suitable for evacuation 6th High corrosion resistance 96 7th Material safety 1000 N – 8th Bar protrusion up to 150 mr 9th Activation type with push bar 	I doors on routes



EXUS® is a registered trademark owned by Ninz S.p.A.

Also suited for doors with fire ratings:

A El,120 A REI 120 Smoke resistant





Questo certificato è rilasciato in conformità a quanto prescritto dall'Arté Bar 2 lettera b) del DPR 21 aprile 1993, n°246 (Direttiva 881106/CEE) ed attesta la conformità del prodotto di seguito identificato agli Art1, Art2 ed allegato A del DPR 21 aprile 1993, n°246 (Direttiva 881106/CEE) This certificate has been source in conformity to what prescribed by the Art 6 par 2 lettera b) of the DPR 21/04/1993, n°246 (Direttiva 881106/CEE) certifica the conformity of the prodotto discritudo bolo to the Art.1 Art.2 and attachment A of DPR 21/04/1993, n°246 (Direttiva 881106/CEC) and certifica the conformity of the prodotto discritudo bolo to the Art.1 Art.2 and attachment A of DPR 21/04/1993, n°246 (Direttiva 881106/CEC) and

ATTESTATO N°	,		()42	25	CP	D 1	22	28			CE	RTIFICATE N°
Organismo not	ficato												Notified Body
ICIM S.p.A. – Pia:	za Don Mapell	i, 75 – 2	0099	Sest	o Sar	n Giova	anni (MI) IT	ALY		1	dentification	number: 0425
Dati Fabbricant	e										1		Manufacturer
Sede legale	NI	NZ S.p./	A. Co	rso T	rento	o, 2/A -	3806	1 AL	A (TI	N) ITA	ALY		Head office
Unità operativa											2		Operative unit
Dati prodotto													Product
Tipologia	DISPOSITIV Dispositivo antipani			UNA	BAI	SCITE RRA O C EXIT		ONTA	LE		NATI	MEDIANTE	Туре
Denominazione											1500000 47 0.0	Denomination	
	Serrature antipanic	0	art. AP16/18, SCA 1 3201001.019/020, MAC 1 3201001.041/042, 4506002.17 (V), 3201001.018, 485-65-0, 4506002.22 (V), B18310-02-R/L-8 (V), B18370-04-U-8 (V).										
	Controserrature and	tipanico										190.1004 (V).	
	re	art. 3105080, 3105024, 4506003 (V), 3305003, B1795.0001 (V), B1895.0003 (V).											
		art. 2401036, 2401046, 2401044, 4506005 (V), 2401002, B9000.0567 (V), B9000.0490 (V).									567 (V),		
	Boccola pavimento	art. 2401001, 2401007, 3105091, 4509006 (V), 2401020, 4419008, B9028.0001 (V).									, B9028.0001 (V).		
		art. 4201010.											
	Aste verticali			30501		016, 330	5002, 4	509003	(V), 33	05013,	990837,	B9006.0014 (V),	
	Riscontro serratura	í	art. 2	40100	6, 2401	005, 240 402 (V).	1015, 2	401014	, 45060	06 (V),	240100	, 2401035,	
	Comandi esterni		art. B	M, BS	P, BS,	BMC, BC	, B, A, I	BM inox	, BM al	u, BSP i	nox, BS	P alu.	
Sistema di attest	azione della confi	ormità				1						Attestatio	on of conformity
Norma di riferime	ento		1		EN	1125:2	008						Standard
Classificazione		3	7	7	в	1	3	2	1	A	A		Classification
Eventuali ester	sioni				Ne	ssuna	/ Non	е					Extensions
Eventuali cond subordine della	1				N		/ 11			/			e conditions of ation of the CE
Certificazione (Il presente attestat The present i					to ind		ventua	li varia					
Data di emission First issue		one corr rent issue				ta di sc Expiring		a			5	ICIM S.p.	Α.
18/04/2007		06/201				7/04/2						4 G	00



EXUS® LP IN BLACK PLASTIC

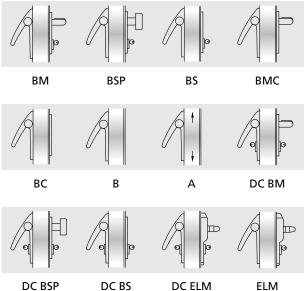


Description

The EXUS LP panic bar consists of an anodized aluminum horizontal bar that inserts into the lever arms attached to the mechanisms which activate the lock.

- Reversible for right or left opening
- For application to single leaf and two-leaved doors
- Suited for Rever/Univer/Proget doors and other types of panic exit doors
- The horizontal bar is made of extruded anodized aluminum with an elliptical cross-section measuring 40x20mm and a length of 1150mm
- Two black plastic lever arms with galvanized steel core
- The two mechanisms are made of galvanized steel with black plastic carter covers, one of which has an EXIT label that identifies the lock side
- The lock is anti-panic/fire rated for Euro profile cylinders
- The door furnitures and related cover plates are made of black plastic, while the installation plate is made of galvanized steel
- DC version with cylinder to pass

VERSIONS AVAILABLE



VARIATIONS ON REQUEST (see dedicated page)

- Aluminum bar painted in RAL colors
- External BM, BSP, BS, BMC and BC door furnitures in brushed stainless steel
- External BM and BSP door furnitures painted in RAL colors
- MAC1 panic lock with access control system, combinable with the BM and DC BM versions
- Mastered or coded cylinders
- Microswitch and cable sleeve for signaling when the door is open

EXUS LP (SUPPLIED WITH THE DOOR)

For single leaf or the active leaf of two-leaved doors:

Included (mounted on the door): the anti-panic lock with 65mm entrance and the strike box lock insert

Included (in the package): Nr. 2 mechanisms, Nr. 2 black plastic carter covers, Nr. 2 black plastic lever arms, Nr. 1 anodized aluminum bar, Nr. 1 black plastic external door furniture, Nr. 1 half-cylinder with 3 keys, Nr. 1 cylinder to pass with 3 keys (DC version only), Nr. 1 drilling template, Nr. 1 adhesive pictogram (green arrow), Nr. 1 set of installation/maintenance instructions *Versions available:* BM, BSP, BS, BMC, BC, B (for Proget doors only), DC BM, DC BSP, DC BS, DC ELM, ELM

ELM electric handle: see the dedicated pages

For the inactive leaf of two-leaved doors:

Included (mounted on the door): anti-panic safety lock with 80mm entrance, the upper re-latch device, the upper strike plate and the vertical rods

Included (in the package): Nr. 2 mechanisms, Nr. 2 black plastic carter covers, Nr. 2 black plastic lever arms, Nr. 1 anodized aluminum bar, Nr. 1 floor-mounted floor catch, Nr. 1 carrier arm (for fire doors only), Nr. 1 drilling template, Nr. 1 adhesive pictogram (green arrow), Nr. 1 set of installation/maintenance instructions

Versions available: A

EXUS LP KIT

(SUPPLIED SEPARATELY FROM THE DOOR)

KIT for single leaf or the active leaf of two-leaved doors:

Please specify leaf thickness and door type - REVER, UNIVER or PROGET - in the order

KIT contents: Nr. 1 anti-panic lock with 65mm entrance, Nr. 1 strike box lock insert, Nr. 2 mechanisms, Nr. 2 black plastic carter covers, Nr. 2 black plastic lever arms, Nr. 1 anodized aluminum bar, Nr. 1 black plastic external door furniture, Nr. 1 half-cylinder with 3 keys, Nr. 1 cylinder to pass with 3 keys (DC version only), Nr. 1 drilling template, Nr. 1 adhesive pictogram (green arrow), Nr. 1 set of installation/maintenance instructions *Versions available:* BM, BSP, BS, BMC, BC, DC BM, DC BSP, DC BS

KIT for the inactive leaf of two-leaved doors, suited for REVER, UNIVER and PROGET fire and multipurpose doors (produced after 01.01.2005): specify door type on the order form

KIT contents: Nr. 1 anti-panic safety lock with 80mm entrance, Nr. 2 mechanisms, Nr. 2 black plastic carter covers, Nr. 2 black plastic lever arms, Nr. 1 anodized aluminum bar, Nr. 1 upper re-latch device, Nr. 1 floor-mounted floor catch, Nr. 1 carrier arm (excluding REVER and UNIVER MULTIPUR-POSE), Nr. 1 drilling template, Nr. 1 adhesive pictogram (green arrow), Nr. 1 set of installation/maintenance instructions *Versions available:* A

KIT for the inactive leaf of two-leaved doors and suited for other types of multipurpose doors and for substitution of non CE marked panic bars (PROGET doors):

KIT contents: Nr. 1 anti-panic safety lock with 80mm entrance, Nr. 2 mechanisms, Nr. 2 black plastic carter covers, Nr. 2 black plastic lever arms, Nr. 1 anodized aluminum bar, Nr. 1 upper re-latch device, Nr. 1 upper strike plate, vertical rods, Nr. 1 floor-mounted floor catch, Nr. 1 carrier arm, Nr. 1 drilling template, Nr. 1 adhesive pictogram (green arrow), Nr. 1 set of installation/ maintenance instructions

Versions available: A



EXUS® LA IN ALUMINUM

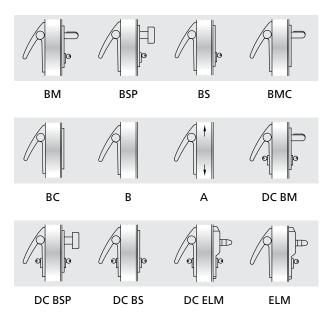


Description

The EXUS LA panic bar consists of an anodized aluminum horizontal bar that inserts into lever arms attached to the mechanisms which activate the lock.

- Reversible for right or left opening
- For application to single leaf and two-leaved doors
- Suited for Rever/Univer/Proget doors and other types of panic exit doors
- The horizontal bar is made of extruded anodized aluminum with an elliptical cross-section measuring 40x20mm and a length of 1150mm
- The two lever arms are made of an aluminum alloy with a polished chrome finish
- The two mechanisms are made of galvanized steel with aluminum alloy carter covers with a polished chrome finish, one of which has an EXIT label to identify the lock side
- The lock is anti-panic/fire rated for Euro profile cylinders
- The door furnitures and related cover plates are made of AISI 304 brushed stainless steel, while the installation plate is made of galvanized steel
- The arms and carter covers are finished with tri-valent chrome in compliance with the ROSH regulation
- DC version with cylinder to pass

VERSIONS AVAILABLE



VARIATIONS ON REQUEST (see dedicated page)

- Aluminum bar painted in RAL colors
- MAC1 panic lock with access control system, combinable with the BM and DC BM versions
- Mastered or coded cylinders
- Microswitch and cable sleeve for signaling when the door is open

EXUS LA (SUPPLIED WITH THE DOOR)

For single leaf or the active leaf of two-leaved doors:

 $\mathit{Included}$ (mounted on the door): the anti-panic lock with 65mm entrance and the strike box lock insert

Included (in the package): Nr. 2 mechanisms, Nr. 2 polished chrome aluminum carter covers, Nr. 2 polished chrome aluminum lever arms, Nr. 1 anodized aluminum bar, Nr. 1 stainless steel external door furniture, Nr. 1 half-cylinder with 3 keys, Nr. 1 cylinder to pass with 3 keys (DC version only), Nr. 1 drilling template, Nr. 1 adhesive pictogram (green arrow), Nr. 1 set of installation/maintenance instructions

Versions available: BM, BSP, BS, BMC, BC, B (for Proget doors only), DC BM, DC BSP, DC BS, DC ELM, ELM

ELM electric handle: see the dedicated pages

For the inactive leaf of two-leaved doors:

Included (mounted on the door): anti-panic safety lock with 80mm entrance, the upper re-latch device, the upper strike plate and the vertical rods

Included (in the package): Nr. 2 mechanisms, Nr. 2 polished chrome aluminum carter covers, Nr. 2 polished chrome aluminum lever arms, Nr. 1 anodized aluminum bar, Nr. 1 floor-mounted floor catch, Nr. 1 carrier arm (for fire doors only), Nr. 1 drilling template, Nr. 1 adhesive pictogram (green arrow), Nr. 1 set of installation/maintenance instructions *Versions available:* A

EXUS LA KIT

(SUPPLIED SEPARATELY FROM THE DOOR)

KIT for single leaf or the active leaf of two-leaved doors:

Please specify leaf thickness and door type - $\ensuremath{\mathsf{REVER}}$, $\ensuremath{\mathsf{UNIVER}}$ or $\ensuremath{\mathsf{PROGET}}$ - in the order

KIT contents: Nr. 1 anti-panic lock with 65mm entrance, Nr. 1 strike box lock insert, Nr. 2 mechanisms, Nr. 2 polished chrome aluminum carter covers, Nr. 2 polished chrome aluminum lever arms, Nr. 1 anodized aluminum bar, Nr. 1 stainless steel external door furniture, Nr. 1 half-cylinder with 3 keys, Nr. 1 cylinder to pass with 3 keys (DC version only), Nr. 1 drilling template, Nr. 1 adhesive pictogram (green arrow), Nr. 1 set of installation/ maintenance instructions

Versions available: BM, BSP, BS, BMC, BC, DC BM, DC BSP, DC BS

KIT for the inactive leaf of two-leaved doors, suited for REVER, UNIVER and PROGET fire and multipurpose doors (produced after 01.01.2005): specify door type on the order form

KIT contents: Nr. 1 anti-panic safety lock with 80mm entrance, Nr. 2 mechanisms, Nr. 2 polished chrome aluminum carter covers, Nr. 2 polished chrome aluminum lever arms, Nr. 1 anodized aluminum bar, Nr. 1 upper re-latch device, Nr. 1 floor-mounted floor catch, Nr. 1 carrier arm (excluding REVER and UNIVER MULTIPURPOSE), Nr. 1 drilling template, Nr. 1 adhesive pictogram (green arrow), Nr. 1 set of installation/maintenance instructions *Versions available:* A

KIT for the inactive leaf of two-leaved doors and suited for other types of multipurpose doors and for substitution of non CE marked panic bars (PROGET doors):

KIT contents: Nr. 1 anti-panic safety lock with 80mm entrance, Nr. 2 mechanisms, Nr. 2 polished chromed aluminum carter covers, Nr. 2 chromed aluminum lever arms, Nr. 1 anodized aluminum bar, Nr. 1 upper re-latch device, Nr. 1 upper strike plate, vertical rods, Nr. 1 floor-mounted floor catch, Nr. 1 carrier arm, Nr. 1 drilling template, Nr. 1 adhesive pictogram (green arrow), Nr. 1 set of installation/maintenance instructions *Versions available:* A

NOTE

It is not advisable to use the anti-panic bar EXUS LA for marine environments or in particularly humid areas. For these situations the use of the anti-panic bar EXUS LX is recommended.



EXUS® LX IN STAINLESS STEEL

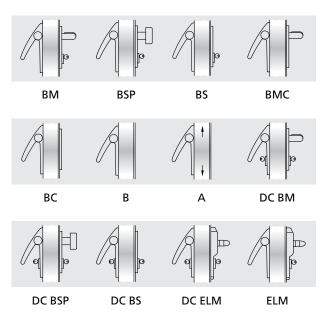


Description

The entire EXUS LX panic bar is made of stainless steel, and consists of a horizontal bar that inserts into lever arms attached to the mechanisms which activate the lock.

- Maximum corrosion resistance and noteworthy robustness of the entire set
- Optimal aesthetic appearance
- Reversible for right or left opening
- For application to single leaf and two-leaved doors
- Suited for Rever/Univer/Proget doors and other types of panic exit doors
- The horizontal bar is made of AISI 304 brushed stainless steel with an elliptical cross-section measuring 40x20mm, length of 1150mm
- The two lever arms are made of AISI 304 brushed stainless steel
- The two mechanisms are made of AISI 304 stainless steel
- The two carter covers are made of AISI 304 brushed stainless steel, and one is labeled with EXIT to identify the lock side
- The lock is anti-panic/fire rated for Euro profile cylinders
- The door furnitures and related cover plates are made of AISI 304 brushed stainless steel, while the installation plate is made of galvanized steel
- DC version with cylinder to pass

VERSIONS AVAILABLE



VARIATIONS ON REQUEST (see dedicated page)

- MAC1 panic lock with access control system, combinable with the BM and DC BM versions
- Mastered or coded cylinders
- Microswitch and cable sleeve for signaling when the door is open

EXUS LX (SUPPLIED WITH THE DOOR)

For single leaf or the active leaf of two-leaved doors:

Included (mounted on the door): the anti-panic lock with 65mm entrance and the strike box lock insert

Included (in the package): Nr. 2 stainless steel mechanisms, Nr. 2 stainless steel carter covers, Nr. 2 stainless steel lever arms, Nr. 1 stainless steel bar, Nr. 1 stainless steel external door furniture, Nr. 1 half-cylinder with 3 keys, Nr. 1 cylinder to pass with 3 keys (DC version only), Nr. 1 drilling template, Nr. 1 adhesive pictogram (green arrow), Nr. 1 set of installation/maintenance instructions

Versions available: BM, BSP, BS, BMC, BC, B (for Proget doors only), DC BM, DC BSP, DC BS, DC ELM, ELM

ELM electric handle: see the dedicated pages

For the inactive leaf of two-leaved doors:

Included (mounted on the door): anti-panic safety lock with 80mm entrance, the upper re-latch device, the upper strike plate and the vertical rods

Included (in the package): Nr. 2 stainless steel mechanisms, Nr. 2 stainless steel carter covers, Nr. 2 stainless steel lever arms, Nr. 1 stainless steel bar, Nr. 1 floor-mounted floor catch, Nr. 1 carrier arm (for fire doors only), Nr. 1 drilling template, Nr. 1 adhesive pictogram (green arrow), Nr. 1 set of in-stallation/maintenance instructions

Versions available: A

EXUS LX KIT

(SUPPLIED SEPARATELY FROM THE DOOR)

KIT for single leaf or the active leaf of two-leaved doors:

Please specify leaf thickness and door type - REVER, UNIVER or PROGET - in the order

KIT contents: Nr. 1 anti-panic lock with 65mm entrance, Nr. 1 strike box lock insert, Nr. 2 stainless steel mechanisms, Nr. 2 stainless steel carter covers, Nr. 2 stainless steel lever arms, Nr. 1 stainless steel bar, Nr. 1 stainless steel external door furniture, Nr. 1 half-cylinder with 3 keys, Nr. 1 cylinder to pass with 3 keys (DC version only), Nr. 1 drilling template, Nr. 1 adhesive pictogram (green arrow), Nr. 1 set of installation/maintenance instructions *Versions available:* BM, BSP, BS, BMC, BC, DC BM, DC BSP, DC BS

KIT for the inactive leaf of two-leaved doors, suited for REVER, UNIVER and PROGET fire and multipurpose doors (produced after 01.01.2005): specify door type on the order form

KIT contents: Nr. 1 anti-panic safety lock with 80mm entrance, Nr. 2 stainless steel mechanisms, Nr. 2 stainless steel carter covers, Nr. 2 stainless steel lever arms, Nr. 1 stainless steel bar, Nr. 1 upper re-latch device, Nr. 1 floor-mounted floor catch, Nr. 1 carrier arm (excluding REVER and UNIVER MULTIPURPOSE), Nr. 1 drilling template, Nr. 1 adhesive pictogram (green arrow), Nr. 1 set of installation/maintenance instructions *Versions available:* A

KIT for the inactive leaf of two-leaved doors and suited for other types of multipurpose doors and for substitution of non CE marked panic bars (PROGET doors):

KIT contents: Nr. 1 anti-panic safety lock with 80mm entrance, Nr. 2 stainless steel mechanisms, Nr. 2 stainless steel carter covers, Nr. 2 stainless steel lever arms, Nr. 1 stainless steel bar, Nr. 1 upper re-latch device, Nr. 1 upper strike plate, vertical rods, Nr. 1 floor-mounted floor catch, Nr. 1 carrier arm, Nr. 1 drilling template, Nr. 1 adhesive pictogram (green arrow), Nr. 1 set of installation/maintenance instructions *Versions available:* A

Twist





TWIST panic bars

TWIST panic bars are $\zeta \in$ marked in accordance with European standard EN 1125:2008, which entered in effect January 01, 2010, and which prescribes a series of substantial changes that further extend the requirements for maximum safety and ease of opening.

The KIT designed for your needs

When ordered separately from the door, the **TWIST** series of panic bars is provided in elegant and functional KITs packaged for presentation in the most appropriate format for distribution.

Packaging in KITs ensures customers, installers and therefore the final users that they are receiving a complete anti-panic system with fully corresponding parts that are all $C \in$ certified.

Finishing

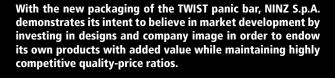
The **TWIST** panic bar series is proposed in a **black PLASTIC** version combined with an **anodized ALUMINUM** bar. On request, the bar and the door furniture may be painted an RAL colors, opening up an infinite variety of aesthetic solutions.

Certifications and replacements

Given the importance of maintaining the entire system's $\xi \in \xi$ conformity, special attention has been paid to replacement parts, which have been subjected to testing in accordance with the EN 1125:2008 standard due to their pivotal role in maintaining $\xi \in \xi$ certification.

The only way to ensure that the products maintain their original characteristics over time is by using **original NINZ** replacement parts.

For this reason, the instructions for **TWIST** panic bars include additional indications regarding proper installation and maintenance plus a explosion assembly drawing that specifies every smallest detail of the certified system with all of the references required for ordering replacement parts.





NOTE

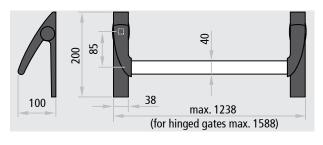
The TWIST exit device series is combined with a black PLASTIC handle.

Black PLASTIC handle



FEATURES

- The classic line of panic bars, an ever-green, available in the standard combination with black plastic arms/caps and anodized aluminum bar
- Certified for internal locks with a 65mm entrance for single leaves or active leaves, and with an 80mm entrance for inactive leaves
- Reversible for mounting on Right or Left doors
- Protrusion 100mm
- Proposed together with the door or separately in a complete KIT packaged in a single black/green box
- Packaging is labeled to identify product characteristics
- Wide range of customizations: colored bar, colored or stainless steel handles, locks with access control systems, special coded or mastered cylinders





Also suited for doors with fire ratings:

A El 120 REI 120 Smoke resistant



CERTIFICATION

Suited for one-leaved doors or the active and inactive leaves of two-leaved doors with dimensions up to 1350x2880mm/leaf, mass up to 300kg/leaf.

Denomination	TWIST PANIC BAR
Manufacturer	Ninz S.p.A. Corso Trento, 2/A I-38061 ALA (TN)/ITALY
Year application trademark	08
Nr. and year of the standard	EN 1125:2008
Certifying body	0425
C E certificate Nr.	0425 CPD 1228
Classification	3 7 7 B 1 3 2 1 A A
1st Category of use very frequent 2nd Durability 200.000 cycles — 3rd Door mass over 200 kg — 4th Suitable for fire/smoke rated 5th Safety, suitable for evacuation 6th High corrosion resistance 96 7th Material safety 1000 N — 8th Bar protrusion up to 150 mm 9th Activation type with push bar 10th Suitable for one- or two-leave	doors



DIRECTIVE 89/106/CEE
DIRECTIVE 89/106/CEE
Questo certificato è rilasciato in conformità da guanto prescritto dall'Arté par 2 lettera b) del DPR 21 aprile 1993, n°246 (Direttiva 89/106/CEE)
ed attesta la conformità del prodotto di seguito identificato agil Art.1, Art 2 ed allegato 4 del DPR 21 aprile 1993, n°246 (Direttiva 89/106/CEE)
This certificate has been issued in conformity to what prescribed by the Art.6 par 2 lettera b) of the DPR 21/04/1993, n°246 (Direttiva 89/106/CEE) and
certificate hos obernity of the product described below to the Art.1 Art 2 and attachment A of DPR 21/04/1993, n°246 (Direttiva 89/106/CE) and
certificate hos obernity of the preduct described below to the Art.1 Art 2 and attachment A of DPR 21/04/1993, n°246 (Directiva 89/106/CE) and

ATTESTATO N	0425 CPD 1228								CERTIFICATE N			
Organismo not										[Notified Body
ICIM S.p.A. – Pia:	za Don Mapelli	, 75 – 20	099 Ses	to San	Giov	anni (MI) IT	ALY		1	dentification	number: 0425
Dati Fabbricant	e											Manufacture
Sede legale NINZ S.p.A.			. Corso Trento, 2/A - 38061 ALA (TN) ITALY							Head office		
Unità operativa								_				Operative unit
Dati prodotto										[Produc
Tipologia Denominazione	DISPOSITIV Dispositivo antipani			PANIC	RA O	RIZZ	ONTA	LE			MEDIANTE	Type Denomination
Deneminatione	Serrature antipanico										4506002.17 (V), 8370-04-U-8 (V).	Denomination
	Controserrature ant	panico	art. AP02	DP, AP020	DU, 4506	6002.18	(V), 32	01001.6	, 43190-	95, B18	90.1004 (V).	
	Dispositivo superior	art. 3105080, 3105024, 4506003 (V), 3305003, B1795.0001 (V), B1895.0003 (V).								1895.0003 (V).		
	Riscontro asta		art. 2401036, 2401046, 2401044, 4506005 (V), 2401002, B9000.0567 (V), B9000.0490 (V).									
	Boccola pavimento		art. 2401001, 2401007, 3105091, 4509006 (V), 2401020, 4419008, B9028.0001 (V).									
	Deviatori	art. 4201010.							-	-		
	Aste verticali		art. 3305015, 3305016, 3305002, 4509003 (V), 3305013, 990837, B9006.0014 (V), B9006.0005 (V).									
Riscontro serratura			art. 2401006, 2401005, 2401015, 2401014, 4506006 (V), 2401006, 2401035, 3412001, B9000.0402 (V).									
	art. BM, BSP, BS, BMC, BC, B, A, BM inox, BM alu, BSP inox, BSP alu.											
Sistema di attest	Sistema di attestazione della conformità			1							Attestati	on of conformity
Norma di riferime	ento		1-	EN1	125:2	800						Standard
Classificazione		3	7 7	в	1	3	2	1	A	A		Classification
Eventuali ester	sioni			Nes	suna	/ Non	е					Extension
Eventuali condizioni di subordine della Certificazione CE			Nessuna / None							Possible conditions o subordination of the CE Certification		
Il presente attestat The present i	o è valido esclusiv ssue is valid only fo											
Data di emission First issue		one corre ent issue								C	ICIM S.p.	A.
18/04/2007 26/06/2013			3 17/04/2017						Xa			



TWIST IN BLACK PLASTIC



Description

The TWIST plastic panic bar consists of an anodized aluminum horizontal bar that inserts into the lever arms attached to the mechanisms used to activate the lock.

- Reversible for right or left opening

VERSIONS AVAILABLE

- For application to single leaf and two-leaved doors
- Suited for Rever/Univer/Proget doors and other types of panic exit doors
- The horizontal bar is made of extruded anodized aluminum with an elliptical cross-section measuring 40x20mm and a length of 1150mm
- Two black plastic lever arms with galvanized steel core
- The two mechanisms are made of galvanized steel with black plastic carter covers, one of which has an EXIT label that identifies the lock side
- The lock is anti-panic/fire resistance for Euro profile cylinders
- The door furnitures and the cover plates are made of black plastic, while the installation plate is made of galvanized steel

BS BM BSP BMC BC В А ELM

VARIATIONS ON REQUEST (see dedicated page)

- Aluminum bar painted in RAL colors
- External BM, BSP, BS, BMC and BC commands in brushed stainless steel
- External BM and BSP commands painted in RAL colors
- MAC1 panic lock with access control mode, combinable with the BM version
- Mastered or encrypted cylinders
- Microswitch and cable sleeve for signaling when the door is open

TWIST (SUPPLIED WITH THE DOOR)

For single leaf or the active leaf of two-leaved doors:

Included (mounted on the door): the anti-panic lock with 65mm entrance and the strike box lock insert

Included (in the package): Nr. 2 mechanisms, Nr. 2 black plastic carter covers, Nr. 2 black plastic lever arms, Nr. 1 anodized aluminum bar, Nr. 1 black plastic external door furniture, Nr. 1 half-cylinder with 3 keys, Nr. 1 drilling template, Nr. 1 adhesive pictogram (green arrow), Nr. 1 set of installation/ maintenance instructions

Versions available: BM, BSP, BS, BMC, BC, B (for Proget doors only), ELM

ELM electric handle: see the dedicated pages

For the inactive leaf of two-leaved doors:

Included (mounted on the door): anti-panic safety lock with 80mm entrance, the upper re-latch device, the upper strike plate and the vertical rods

Included (in the package): Nr. 2 mechanisms, Nr. 2 black plastic carter covers, Nr. 2 black plastic lever arms, Nr. 1 anodized aluminum bar, Nr. 1 floor-mounted door catch, Nr. 1 carrier arm (for fire doors only), Nr. 1 drilling template, Nr. 1 adhesive pictogram (green arrow), Nr. 1 set of installation/maintenance instructions

Versions available: A

TWIST KIT

(SUPPLIED SEPARATELY FROM THE DOOR)

KIT for single leaf or the active leaf of two-leaved doors:

Please specify leaf thickness and door type - REVER, UNIVER or PROGET - in the order

KIT contents: Nr. 1 anti-panic lock with 65mm entrance, Nr. 1 strike box lock insert, Nr. 2 mechanisms, Nr. 2 black plastic carter covers, Nr. 2 black plastic lever arms, Nr. 1 anodized aluminum bar, Nr. 1 black plastic external door furniture, Nr. 1 half-cylinder with 3 keys, Nr. 1 drilling template, Nr. 1 adhesive pictogram (green arrow), Nr. 1 set of installation/maintenance instructions

Versions available: BM, BSP, BS, BMC, BC

KIT for the inactive leaf of two-leaved doors, suited for **REVER, UNIVER and PROGET fire and multipurpose doors** (produced after 01.01.2005): specify door type on the order form

KIT contents: Nr. 1 anti-panic safety lock with 80mm entrance, Nr. 2 mechanisms, Nr. 2 black plastic carter covers, Nr. 2 black plastic lever arms, Nr. 1 anodized aluminum bar, Nr. 1 upper re-latch device, Nr. 1 floor-mounted floor catch, Nr. 1 carrier arm (excluding REVER and UNIVER MULTIPUR-POSE), Nr. 1 drilling template, Nr. 1 adhesive pictogram (green arrow), Nr. 1 set of installation/maintenance instructions Versions available: A

KIT for the inactive leaf of two-leaved doors and suited for other types of multipurpose doors and for substitution of non CE marked panic bars (PROGET doors):

KIT contents: Nr. 1 anti-panic safety lock with 80mm entrance, Nr. 2 mechanisms, Nr. 2 black plastic carter covers, Nr. 2 black plastic lever arms, Nr. 1 anodized aluminum bar, Nr. 1 upper re-latch device, Nr. 1 upper strike plate, vertical rods, Nr. 1 floor-mounted floor catch, Nr. 1 carrier arm, Nr. 1 drilling template, Nr. 1 adhesive pictogram (green arrow), Nr. 1 set of installation/ maintenance instructions

Versions available: A





PRESENTATION

SLASH panic bars

Ninz S.p.Å. is a leader in fire doors, and has once again reasserted itself as a visionary company with a strong identity created by its continuous research into the design and technology of its own products, such as the new line of SLASH panic bars.

All SLASH handles are $C \in$ marked and pre-certified according to European standard EN 1125:2008, which entered in effect January 01, 2010, to prescribe a serious of substantial changes that further extend the requirements for maximum safety and ease of opening.

The KIT designed for your needs

When ordered separately from the door, the **SLASH** series of panic bars is provided in elegant and functional KITs packaged for presentation in the most appropriate distribution format.

Packaging in KITs ensures customers, installers and therefore the final users that they are receiving a complete anti-panic system with fully corresponding parts that are all $C \in$ certified.

Finishing

In addition to the **black PLASTIC** version combined with **anodized ALUMINUM** bars, new combinations include the **brushed STAINLESS STEEL** version and the **polished chromed ALUMINUM** version combined with the **anodized ALUMINUM bar**. Many other color and surface combinations are possible for equally aesthetic solutions.

Certifications and replacements

Given the importance of maintaining the entire system's $\mathbf{C} \in \mathbf{C}$ conformity, special attention has been paid to replacement parts, which have been subjected to testing in accordance with the EN 1125:2008 standard due to their pivotal role in maintaining $\mathbf{C} \in \mathbf{C}$ certification.

The only way to ensure that the products maintain their original characteristics over time is by using **original NINZ replacement parts**.

For this reason, the instructions for **SLASH** panic bars include additional indications regarding proper installation and maintenance plus a blow-up drawing that specifies every smallest detail of the certified system with all of the references required for ordering replacement parts.

With the expansion of the line and the new packaging of the SLASH panic bar, NINZ S.p.A. demonstrates its faith in market development by investing in designs and company image in order to endow its fire doors and the series of accessories with added value while continuing to maintain highly competitive quality-price ratios.



Brushed STAINLESS STEEL handle

NOTE

By default external door furniture is provided with the same finishing as the panic bar.

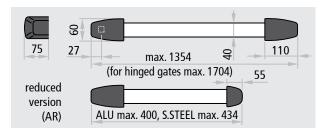






FEATURES

- Panic bar that stands out from the others due to its particular design and the rounded shapes of the carters. This characteristic not only improves aesthetic appeal, but it also eliminates any risk of injury during use
- Available in different color and surface combinations, in brushed stainless steel for the cover carters and the bar, or with polished chromed aluminum carters and anodized aluminum bar, and then there is always the classic combination that is still in fashion - black plastic carters with anodized aluminum bar
- Certified for internal locks with a 65mm entrance for single leaves or active leaves, and with an 80mm entrance for inactive leaves
- Reversible for Right or Left mounting
- Protrusion 75mm
- Proposed together with the door or separately in a complete KIT packaged in a single black/orange box
- Label applied to the packaging to identify the product's characteristics
- Wide range of customizations: colored bar, colored or stainless steel handles, lock with access control mechanisms, special encrypted or mastered cylinders





Also suited for doors with classifications up to:

A El, 120 A REI 120 Smoke resistant



CERTIFICATION

Suited for one-leaved doors or the active and inactive leaves of two-leaved doors with dimensions up to 1350x2880mm/leaf, mass up to 300kg/leaf.

	•						
Denc	omination	SLASH PANIC BAR					
Man	ufacturer	Ninz S.p.A. Corso Trento, 2/A I-38061 ALA (TN)/ITALY					
Year	application trademark	08					
Nr. a	nd year of the standard	EN 1125:2008					
Certi	fying body	0425					
CE ce	ertificate Nr.	1308-CPD-2007					
Class	ification	377B1322BA					
1st 2nd 3rd 4th 5th 6th 7th 8th 9th 10th		Dutes					

ICIM		CER		D	RECT	TIVE 8	0/106/CE	E				0425
ed attesta la conforr This certificate has	nità del prodol been issued in	tto di segui conformity t	to ic	lentificato hat prescri	agli Ar	t.1, Art.2 he Art.6 p	ed allegation and allegat	A del	DPR 2	1 apri 1/04/1	le 1993, n°246 (D	irettiva 89/106/CEE) irettiva 89/106/CEE) tive 89/106/EC) and tive 89/106/EC)
ATTESTATO	4°	1		13	808	- CPE	0 - 2007		CERTIFICATE N°			
Organismo no	tificato	1										Notified Body
CIM S.p.A. – Pia	zza Don Ma	pelli, 75 -	20	099 Ses	to San	Giovar	ni (MI) IT	ALY		1	Identificatio	n number: 0425
Dati Fabbrican	te	1										Manufacturer
Sede legale		NINZ S.	p.A	. Corso	Trento	, 2/A 3	8061 AL	A (TN	I) ITA	LY		Head office
Unità operativa												Operative unit
Dati prodotto												Product
Tipologia	DISPOS		rip.		ABAR	RA OR	I SICURI		AZIO	NATI	MEDIANTE	Туре
Denominazione	Dispositivo an									"SLASH INOX",	Denomination	
	Serrature antip	ipanico art. AP16/18, SCA 1 3201001.019/020, MAC 1 3201001.041/							1/042,	3201001.018,		
	Controserratur	485-65-0. e antipanico art. AP020P, AP020U, 3201001.6, 43190-95.										
	Dispositivo su	periore	eriore art. 3105080, 3105024, 3305003.							T		
	Riscontro asta		art. 2401036, 2401046, 2401044, 2401002.							+		
	Boccola pavim	ento	anto art. 2401001, 2401007, 3105091, 2401020, 4419008.									
	Deviatori	art. 4201010.							-			
	Aste verticali			art. 3305015, 3305016, 3305002, 3305013, 990837.								
	Riscontro serra	etura		art. 2401006, 2401005, 2401015, 2401014, 2401006, 2401035, 3						412001.		
	Comandi ester	ni		art. BM, BSP, BS, BMC, BC, B, A, BM inox, BM alu, BSP inox, B						ox, BS	P alu.	
Sistema di attest	azione della c	onformità		1							Attestati	on of conformity
Norma di riferime	ento			EN1125:2008								Standard
Classificazione		3	1	7 7	в	1	3 2	2	в	A		Classification
ventuali ester	isioni			1	Ness	una / N	one		1	1		Extensions
Eventuali condizioni di subordine della Certificazione CE				Nessuna / None							Possible conditions of subordination of the CE Certification	
ubordine della		usivamente			to indic	ato. Ever	tuali varia				wono essere app to be approved b	rovate da ICIM SpA
ubordine della ertificazione (Juu		corrente Data di scadenza						III WIG	
ubordine della Certificazione (isue is valid on ne Emi		rrei		Data						ICIM s.p.	



SLASH IN BLACK PLASTIC



Description

The SLASH panic bar consists of an anodized aluminum horizontal bar and an internal connection tube that inserts into the mechanisms which activate the lock.

- Reversible for right or left opening

VERSIONS AVAILABLE

- For application to single leaf and two-leaved doors
- Suited for Rever/Univer/Proget doors and other types of panic exit doors
- The horizontal bar is made of extruded anodized aluminum with an elliptical cross-section measuring 40x20mm and a length of 1150mm, equipped with a connection tube
- The two mechanisms are made of galvanized steel with black plastic carter covers, one of which has a green label that identifies the lock side
- The lock is anti-panic/fire rated for Euro profile cylinders
- The door furnitures and the cover plates are made of black plastic, while the installation plate is made of galvanized steel

BM BSP BS BMC BC B A AR ELM

VARIATIONS ON REQUEST (see dedicated page)

- Aluminum bar painted in RAL colors
- External BM, BSP, BS, BMC and BC commands in brushed stainless steel
- External BM and BSP commands painted in RAL colors
- MAC1 panic lock with access control mode, combinable with BM versions
- Mastered or encoded cylinders
- Microswitch and cable sleeve for signaling when the door is open

SLASH (SUPPLIED WITH THE DOOR)

For single leaf or the active leaf of two-leaved doors:

Included (mounted on the door): the anti-panic lock with 65mm entrance and the strike box lock insert

Included (in the package): Nr. 2 mechanisms, Nr. 2 black plastic carter covers, Nr. 1 anodized aluminum bar with connection tube and spacer, Nr. 1 hole cover in RAL 9006 colored plastic with base plate (for REVER and UNI-VER doors), Nr. 1 black plastic external door furniture, Nr. 1 half-cylinder with 3 keys, Nr. 1 drilling template, Nr. 1 adhesive pictogram (green arrow), Nr. 1 set of installation/maintenance instructions

Versions available: BM, BSP, BS, BMC, BC, B (for Proget doors only), ELM ELM electric handle: see the dedicated pages

For the inactive leaf of two-leaved doors:

Included (mounted on the door): anti-panic safety lock with 80mm entrance, the upper re-latch device, the upper strike plate and the vertical rods

Included (in the package): Nr. 2 mechanisms, Nr. 2 black plastic carter covers, Nr. 1 anodized aluminum bar with connection tube and spacer, Nr. 1 floor-mounted floor catch, Nr. 1 carrier arm (for fire doors only), Nr. 1 drilling template, Nr. 1 adhesive pictogram (green arrow), Nr. 1 set of installation/maintenance instructions

Versions available: A, AR (reduced) for inactive leaves with FM L2 width \leq 500mm

SLASH KIT

(SUPPLIED SEPARATELY FROM THE DOOR)

KIT for single leaf or the active leaf of two-leaved doors:

Please specify leaf thickness and door type - REVER, UNIVER or PROGET - in the order

KIT contents: Nr. 1 anti-panic lock with 65mm entrance, Nr. 1 strike box lock insert, Nr. 2 mechanisms, Nr. 2 black plastic carter covers, Nr. 1 anodized aluminum bar with connection tube and spacer, Nr. 1 hole cover in RAL 9006 colored plastic with base plate, Nr. 1 black plastic external door furniture, Nr. 1 half-cylinder with 3 keys, Nr. 1 drilling template, Nr. 1 adhesive pictogram (green arrow), Nr. 1 set of installation/maintenance instructions

Versions available: BM, BSP, BS, BMC, BC

KIT for the inactive leaf of two-leaved doors, suited for REVER, UNIVER and PROGET fire and multipurpose doors (produced after 01.01.2005): specify door type on the order form

KIT contents: Nr. 1 anti-panic safety lock with 80mm entrance, Nr. 2 mechanisms, Nr. 2 black plastic carter covers, Nr. 1 anodized aluminum bar with connection tube and spacer, Nr. 1 upper re-latch device, Nr. 1 floor-mounted floor catch, Nr. 1 carrier arm (excluding REVER and UNIVER MULTIPUR-POSE), Nr. 1 drilling template, Nr. 1 adhesive pictogram (green arrow), Nr. 1 set of installation/maintenance instructions

Versions available: A, AR (reduced) for use with inactive leaves with FM L2 width \leq 500mm

KIT for the inactive leaf of two-leaved doors and suited for other types of multipurpose doors and for substitution of non CE marked panic bars (PROGET doors):

KIT contents: Nr. 1 anti-panic safety lock with 80mm entrance, Nr. 2 mechanisms, Nr. 2 black plastic carter covers, Nr. 1 anodized aluminum bar with connection tube and spacer, Nr. 1 upper re-latch device, Nr. 1 upper strike plate, vertical rods, Nr. 1 floor-mounted floor catch, Nr. 1 carrier arm, Nr. 1 drilling template, Nr. 1 adhesive pictogram (green arrow), Nr. 1 set of installation/maintenance instructions

Versions available: A, AR (reduced) for use with inactive leaves with FM L2 width \leq 500mm



SLASH IN ALUMINUM



Description

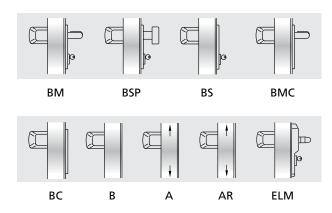
The SLASH ALU panic bar consists of an anodized aluminum horizontal bar and an internal connection tube that inserts into the mechanisms which activate the lock.

- Reversible for right or left opening
- For application to single leaf and two-leaved doors
- Suited for Rever/Univer/Proget doors and other types of panic exit doors
- The horizontal bar is made of extruded anodized aluminum with an elliptical cross-section measuring 40x20mm and a length of 1150mm, equipped with a connection tube
- The two mechanisms are made of galvanized steel with aluminum alloy carter covers with polished chrome finishing, one of which has a green label to identify the lock side
- The lock is anti-panic/fire rated for Euro profile cylinders
- The external door furnitures and related cover plates are made of AISI 304 brushed stainless steel, while the installation plate is made of galvanized steel
- The carters are finished with tri-valent chrome in compliance with the ROSH regulation

NOTE

VERSIONS AVAILABLE

It is not advisable to use the anti-panic bar SLASH ALU for marine environments or in particularly humid areas. For these situations the use of the anti-panic bar SLASH S.S. is recommended.



VARIATIONS ON REQUEST (see dedicated page)

- Aluminum bar painted in RAL colors
- MAC1 panic lock with access control system, combinable with BM versions
- Mastered or encoded cylinders
- Microswitch and cable sleeve for signaling when the door is open

SLASH ALU (SUPPLIED WITH THE DOOR)

For single leaf or the active leaf of two-leaved doors:

Included (mounted on the door): the anti-panic lock with 65mm entrance and the strike box lock insert

Included (in the package): Nr. 2 mechanisms, Nr. 2 polished chrome aluminum carter covers, Nr. 1 anodized aluminum bar with connection tube and spacer, Nr. 1 hole cover in black plastic with base plate (for REVER and UNIVER doors), Nr. 1 stainless steel external door furniture, Nr. 1 half-cylinder with 3 keys, Nr. 1 drilling template, Nr. 1 adhesive pictogram (green arrow), Nr. 1 set of installation/maintenance instructions

Versions available: BM, BSP, BS, BMC, BC, B (for Proget doors only), ELM ELM electric handle: see the dedicated pages

For the inactive leaf of two-leaved doors:

Included (mounted on the door): anti-panic safety lock with 80mm entrance, the upper re-latch device, the upper strike plate and the vertical rods

Included (in the package): Nr. 2 mechanisms, Nr. 2 polished chrome aluminum carter covers, Nr. 1 anodized aluminum bar with connection tube and spacer, Nr. 1 floor-mounted floor catch, Nr. 1 carrier arm (for fire doors only), Nr. 1 drilling template, Nr. 1 adhesive pictogram (green arrow), Nr. 1 set of installation/maintenance instructions

Versions available: A, AR (reduced) for inactive leaves with FM L2 width \leq 500mm

SLASH ALU KIT

(SUPPLIED SEPARATELY FROM THE DOOR)

KIT for single leaf or the active leaf of two-leaved doors:

Please specify leaf thickness and door type - REVER, UNIVER or PROGET - in the order

KIT contents: Nr. 1 anti-panic lock with 65mm entrance, Nr. 1 strike box lock insert, Nr. 2 mechanisms, Nr. 2 polished chrome aluminum carter covers, Nr. 1 anodized aluminum bar with connection tube and spacer, Nr. 1 hole cover in black plastic with base plate, Nr. 1 stainless steel external door furniture, Nr. 1 half-cylinder with 3 keys, Nr. 1 drilling template, Nr. 1 adhesive pictogram (green arrow), Nr. 1 set of installation/maintenance instructions

Versions available: BM, BSP, BS, BMC, BC

KIT for the inactive leaf of two-leaved doors, suited for REVER, UNIVER and PROGET fire and multipurpose doors (produced after 01.01.2005): specify door type on the order form

KIT contents: Nr. 1 anti-panic safety lock with 80 mm entrance, Nr. 2 mechanisms, Nr. 2 polished chrome aluminum carter covers, Nr. 1 anodized aluminum bar with connection tube and spacer, Nr. 1 upper re-latch device, Nr. 1 floor-mounted floor catch, Nr. 1 carrier arm (excluding REVER and UNIVER MULTIPURPOSE), Nr. 1 drilling template, Nr. 1 adhesive pictogram (green arrow), Nr. 1 set of installation/maintenance instructions

Versions available: A, AR (reduced) for use with inactive leaves with FM L2 width \leq 500mm

KIT for the inactive leaf of two-leaved doors and suited for other types of multipurpose doors and for substitution of non CE marked panic bars (PROGET doors):

KIT contents: Nr. 1 anti-panic safety lock with 80mm entrance, Nr. 2 mechanisms, Nr. 2 polished chromed aluminum carter covers, Nr. 1 anodized aluminum bar with connection tube and spacer, Nr. 1 upper re-latch device, Nr. 1 upper strike plate, vertical rods, Nr. 1 floor-mounted floor catch, Nr. 1 carrier arm, Nr. 1 drilling template, Nr. 1 adhesive pictogram (green arrow), Nr. 1 set of installation/maintenance instructions

Versions available: A, AR (reduced) for use with inactive leaves with FM L2 width \leq 500mm



SLASH IN STAINLESS STEEL

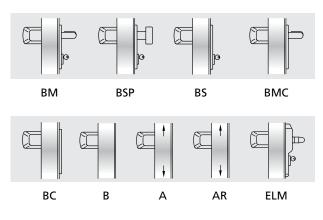


Description

The SLASH STAINLESS STEEL panic bar consists of a stainless steel horizontal bar and an internal connection tube that inserts into the mechanisms which activate the lock.

- Optimal corrosion and shock resistance
- State of the art aesthetics
- Secure attachment of carters
- Reversible for right or left opening
- For application to single leaf and two-leaved doors
- Suited for Rever/Univer/Proget doors and other types of panic exit doors
- The horizontal bar is made of AISI 304 brushed stainless steel with a 40x20mm elliptical cross-section and a length of 1150mm, equipped with a connection tube
- The two mechanisms are made of galvanized steel with AISI 304 stainless steel cover plates, one of which has a green label that identifies the lock side
- The lock is anti-panic/fire rated for Euro profile cylinders
- The external door furnitures and related cover plates are made of AISI 304 brushed stainless steel, while the installation plate is made of galvanized steel

VERSIONS AVAILABLE



VARIATIONS ON REQUEST (see dedicated page)

- MAC1 panic lock with access control system, combinable with BM versions
- Mastered or coded cylinders
- Microswitch and cable sleeve for signaling when the door is open

SLASH STAINLESS STEEL (SUPPLIED WITH THE DOOR)

For single leaf or the active leaf of two-leaved doors:

Included (mounted on the door): the anti-panic lock with 65mm entrance and the strike box lock insert

Included (in the package): Nr. 2 mechanisms, Nr. 2 stainless steel carter covers, Nr. 1 stainless steel bar with connection tube and spacer, Nr. 1 hole cover in black-colored plastic with base plate (for REVER and UNIVER doors), Nr. 1 stainless steel external door furniture, Nr. 1 half-cylinder with 3 keys, Nr. 1 drilling template, Nr. 1 adhesive pictogram (green arrow), Nr. 1 set of installation/maintenance instructions

Versions available: BM, BSP, BS, BMC, BC, B (for Proget doors only), ELM ELM electric handle: see the dedicated pages

For the inactive leaf of two-leaved doors:

Included (mounted on the door): anti-panic safety lock with 80mm entrance, the upper re-latch device, the upper strike plate and the vertical rods

Included (in the package): Nr. 2 mechanisms, Nr. 2 stainless steel carter covers, Nr. 1 stainless steel bar with connection tube and spacer, Nr. 1 floor-mounted floor catch, Nr. 1 carrier arm (for fire doors only), Nr. 1 drilling template, Nr. 1 adhesive pictogram (green arrow), Nr. 1 set of installation/maintenance instructions

Versions available: A, AR (reduced) for inactive leaves with FM L2 width \leq 500mm

SLASH STAINLESS STEEL KIT (SUPPLIED SEPARATELY FROM THE DOOR)

KIT for single leaf or the active leaf of two-leaved doors:

Please specify leaf thickness and door type - REVER, UNIVER or PROGET - in the order

KIT contents: Nr. 1 anti-panic lock with 65mm entrance, Nr. 1 strike box lock insert, Nr. 2 mechanisms, Nr. 2 stainless steel carter covers, Nr. 1 stainless steel bar with connection tube and spacer, Nr. 1 hole cover in black plastic with base plate, Nr. 1 stainless steel door furniture, Nr. 1 half-cylinder with 3 keys, Nr. 1 drilling template, Nr. 1 adhesive pictogram (green arrow), Nr. 1 set of installation/maintenance instructions *Versions available:* BM. BSP. BS. BMC. BC

KIT for the inactive leaf of two-leaved doors, suited for REVER, UNIVER and PROGET fire and multipurpose doors (produced after 01.01.2005): specify door type on the order form

KIT contents: Nr. 1 anti-panic safety lock with 80mm entrance, Nr. 2 mechanisms, Nr. 2 stainless steel carter covers, Nr. 1 stainless steel bar with connection tube and spacer, Nr. 1 upper re-latch device, Nr. 1 floor-mounted floor catch, Nr. 1 carrier arm (excluding REVER and UNIVER MULTIPUR-POSE), Nr. 1 drilling template, Nr. 1 adhesive pictogram (green arrow), Nr. 1 set of installation/maintenance instructions

Versions available: A, AR (reduced) for use with inactive leaves with FM L2 width \leq 500mm

KIT for the inactive leaf of two-leaved doors and suited for other types of multipurpose doors and for substitution of non CE marked panic bars (PROGET doors):

KIT contents: Nr. 1 anti-panic safety lock with 80mm entrance, Nr. 2 mechanisms, Nr. 2 stainless steel cover plates, Nr. 1 stainless steel bar with connection tube and spacer, Nr. 1 upper re-latch device, Nr. 1 upper strike plate, vertical rods, Nr. 1 floor-mounted floor catch, Nr. 1 carrier arm, Nr. 1 drilling template, Nr. 1 adhesive pictogram (green arrow), Nr. 1 set of installation/maintenance instructions

Versions available: A, AR (reduced) for use with inactive leaves with FM L2 width \leq 500mm

General information

Panic bars - System components

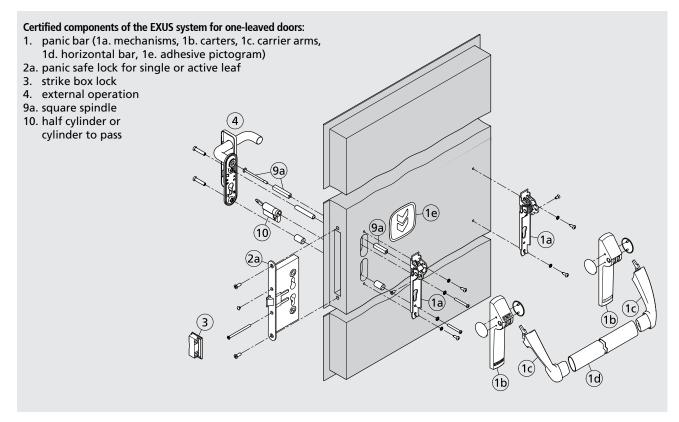


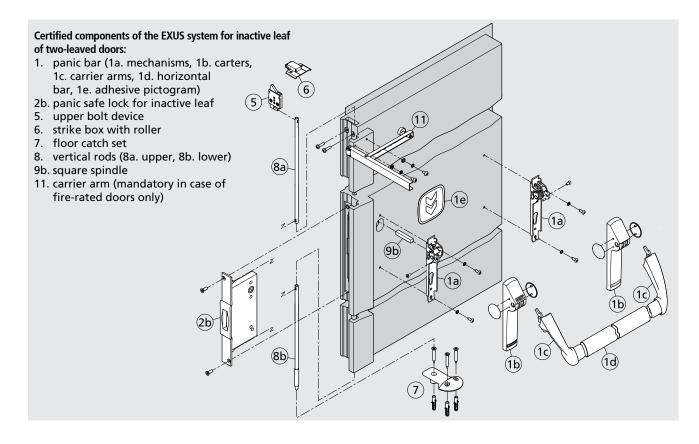
COMPONENTS OF THE CERTIFIED SYSTEM

All NINZ panic bars are supplied in complete KITs to ensure conformity with EN 1125:2008 standards and CC certification of the product. When supplied together with the door, several of these components are already mount-

ed on the leaf and/or doorframe.

The purpose of the following examples is to help clarify what panic bars must include to comply with certified samples.





Variations on request

For panic bars



STAINLESS STEEL EXTERNAL DOOR FURNITURE

For all black plastic exit devices (except for those designed for glazed doors), brushed stainless steel external BM, BSP, BS BMC and BC commands are available on request.





BM stainless steel

۲

BM colored RAL1023



COLORED PLASTIC EXTERNAL DOOR FURNITURE

For all black plastic exit devices (except for those designed for glazed doors), painted plastic external BM and BSP commands are available on request.

Color	s availabl	e:			
RAL 1023	RAL 7016	RAL 7035	RAL 9006*	RAL 9010	*light aluminur
					5

PAINTED HORIZONTAL BAR

For all exit devices (except for those with a stainless steel bar), the aluminum horizontal bar may be painted in the RAL color of your choice.



BSP colored RAL1023

VERSION "E" WITH MICROSWITCH

All exit devices may be equipped with a microswitch incorporated in the hinge side mechanism for signaling when the door is open. The cable and cable sleeve for the electrical connection between the exit device and the wall are included.

MAC1® AND MAC1® FAILSAFE ACCESS CONTROL SYSTEMS

For all exit devices with type BM external door furniture (except for those designed for glazed doors), the panic lock is also available with the access control function. Delivery together with the door includes the following: the MAC1 or MAC1 FAILSAFE lock, external command with LED, internal cabling of the leaf and the electric contacts between the door leaf and door frame. In case of delivery as a Kit with panic bar instead of the internal cabling and the electric contacts a power supply cable and a flexible cable sleeve will be supplied.

MAC1 and MAC1 FAILSAFE:

- powered at 12-24 V AC/DC
- 250 mA absorption with startup at 500 mA at 12V or max. 1A at 24V
- timer incorporated, time set at 30 seconds
- possibility for continuous handle activation (open setting)





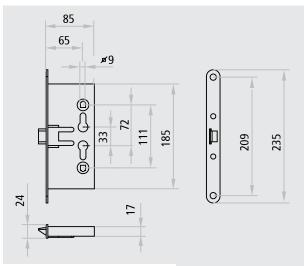
Handle for MAC1 and MAC1 FAILSAFE locks with LEDs

For sizes, information and technical data consult the dedicated pages

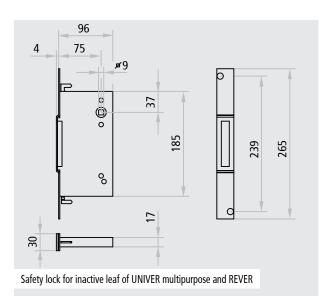
Dimensional drawings For panic bar components

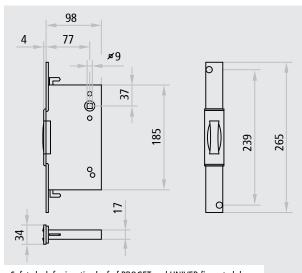


Article Nr.	Description
3201001.016	Lock for one-leaved doors and active leaves (AP 16/18)
3201001.024	Safety lock for inactive leaves (AP 020 P)
3201001.008	Safety lock for inactive leaves of UNIVER multipurpose and REVER (AP 020 U)
3201001.041	MAC1 Left lock
3201001.042	MAC1 Right lock
2401001.001	Lower floor catch for inactive leaf of PROGET and other multipurpose doors
3105019.001	Lower floor catch for inactive leaf of UNIVER
3105020.001	Lower floor catch for inactive leaf of REVER
2401006.001	Strike plate insert for one-leaved PROGET and other multipurpose doors
3105080.001	Upper re-latch device for inactive leaf of PROGET and other multipurpose doors
3105024.001	Upper re-latch device for inactive leaf of UNIVER and REVER
2401046.001	Upper strike box for inactive leaf of PROGET and other multipurpose doors
3305001.001	Carrier arm for inactive leaf

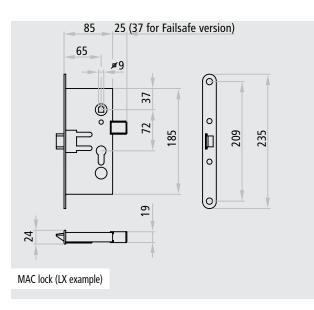


Lock for one-leaved doors and active leaves



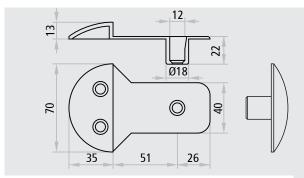


Safety lock for inactive leaf of PROGET and UNIVER fire-rated doors

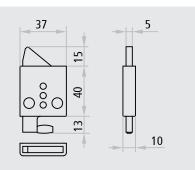


Dimensional drawings For panic bar components

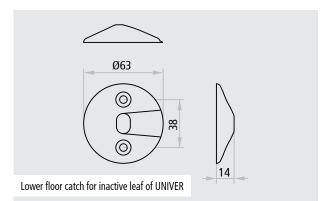


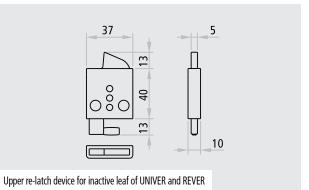


Lower floor catch for inactive leaf of PROGET and other multipurpose doors



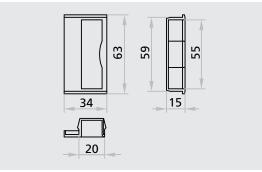
Upper re-latch device for inactive leaf of PROGET and other multipurpose doors



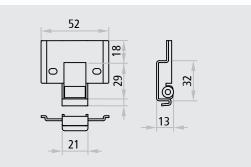


18 56 36 20 5

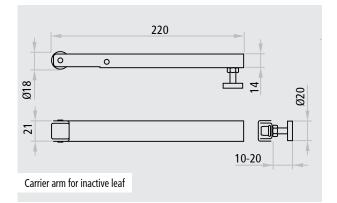
Lower floor catch for inactive leaf of REVER



Strike box lock insert for one-leaved doors of PROGET and other multipurpose doors



Upper strike box for inactive leaf of PROGET and other multipurpose doors







Ninz S.p.A. | Corso Trento 2/A | I-38061 Ala (TN) Tel. +39 0464 678 300 | Fax +39 0464 679 025 info@ninz.it | www.ninz.it